Life Science Journal

Websites: http://www.lifesciencesite.com http://www.sciencepub.net

Emails: editor@sciencepub.net sciencepub@gmail.com



The effect of Oyster mushroom (Pleurotus ostreatus) as functional food on yoghurt quality

Aisha El Attar, Nour El Hoda Ahmed and Morsi El Soda Laboratory of Microbial Biochemistry of Dairy Microorganisms, Department of Dairy Science and Technology, Faculty of Agriculture, Alexandria University 21545, El-Shatby, Alexandria, Egypt. Email: elattar2001@hotmail.com, aisha.abdelmaksoud@alexu.edu.eg

Abstract: Oyster mushrooms as health promoter and environmental restorer are gaining more importance during the past two decades. Owing to the high consumption rate of dairy products such as yoghurt, fortification of these products will effectively reduce or prevent diseases associated with nutritional deficiencies. Mushrooms are also considered as functional foods as they elicit their positive effect on human being in several ways. In the current study, different concentrations of dehydrated mushroom powder (DMP; 0.05, 0.1 and 0.2%) were adjunct during yoghurt production. Its property is affected like its physiochemical, nutritional, rheological and sensorial values during 0, 7 and 15 days of storage at 4°C. It was noticed that, the presence of fibre was markedly noted as increased with the mushroom ratios increased. The yoghurt with 0.2% DMP appeared to have significant impact on yoghurt viscosity (7805, 7896 and 7965 mPs during the storage time). In terms of important minerals in tested yoghurt; Calcium was observed in moderate concentrations at zero time with such DMP ratios (0.05, 0.1 and 0.2%, 1254.0877, 1348.9505, and 1438.6377 mg/kg, respectively). Zn and Fe are considered as micronutrients, they found as the highest concentrations in sample 6 (30.3651 and 31.471 mg/kg, respectively). The present investigation revealed that Valine (3.882 g/100gm in sample 3) was the major essential amino acid in casein. While, for nonessential amino acids: Alanine content was found to be highest in sample 2 (5.223g/100gm) followed by Glutamic and Proline in samples 8 and 6 (3.899 and 2.98 g/100gm, respectively). The antioxidants vitamins (C and E) were abundantly found in samples 3 and 4 as 537.0350 18.134 mg/kg, respectively. Rheological and sensorial results indicated that the incorporated voghurt with 0.1% DMP showed a values of hardness, cohesiveness and gumminess higher than control yoghurt caused a more compact texture and so helped to improve the acceptability properties of voghurt. As conclusion, the addition of DMP to voghurt affect significantly the functional voghurt properties. [Aisha El Attar, Nour El Hoda Ahmed and Morsi El Soda The effect of Oyster mushroom (Pleurotus ostr

[Aisha El Attar, Nour El Hoda Ahmed and Morsi El Soda The effect of Oyster mushroom (*Pleurotus ostr eatus*) as functional food on yoghurt quality. Life Sci J 2021;18 (6):7-19]. ISSN 1097-8135 (print); ISSN 2372-613X (online). http://www.lifesciencesite.com 2.doi:<u>10.7537/marslsj180621.02</u>.

Key words: Yoghurt Dehydrated mushroom powder, physicochemical properties, Texture analysis, Sensorial evaluation.

1. Introduction:

Mushrooms are consumed over years as a neighbourhood of human diet. Due to the therapeutic value of mushroom, it's categorized as a functional food with the property of disease prevention in humans. The presence of biologically active compounds having different medicinal properties provides a chance to develop edible mushrooms into functional foods with enhanced nutritional value and various health benefits. Genus Pleurotus belongs to Tricholomataceae and has about 40 well-recognized species, out of which 12 species are cultivated in several parts of country. Pleurotus is an efficient lignin degrading mushroom and may grow well on differing types of lignocellulolosic materials. As, in previous work, Elattar et al. (2019) showed that the yield and overall acceptability of P. ostreatus were higher when grown on rice straw (RS) or mix of rice and wheat straws (RS+WS) 1:1 (w/w) compared to those grown on other substrates such as saw dust and water hyacinth alone or mixed with wheat straw 1:1 (w/w). In recent years, increasing prosperity in developing countries has led to a considerable growth in interest in mushroom cultivation, which is now seen as a potentially important economic activity for small farmers (Cheung, 2008). Cultivation of this Mushroom is extremely simple and low cost production technology, which provides consistent growth with high biological efficiency. Different species of *Pleurotus* can grow well in variable temperature conditions; hence they are ideally suited for cultivation throughout the year in various regions of tropical country like Egypt. Mushrooms are rich in proteins, vitamins, and minerals and popularly called as the vegetarian meat. Mushroom proteins are considered to be intermediate between that of animals and vegetables (Kurtzman, 1976) because it contains all the nine essential amino acids required for physical body (Hayes and Haddad, 1976). Mushrooms are valuable health foods which are low

in calories and supply with essential minerals (Enas et al., 2016). They are an excellent source of vitamin B-complex, including riboflavin and pentothenique acid that provide energy by breaking down proteins, fats and carbohydrates. Mushrooms are also considered a source of important minerals like Copper which plays a role in making red blood cells that carry oxygen through the body. It also maintains bones and nerves healthy. Potassium is a significant mineral that keeps normal fluid and mineral balance that controls blood pressure (Duyff 2006). Recently, many agencies and ministries in Egypt offered small projects to the youth to produce mushrooms in order to provide job opportunities, but the Egyptian customers still are not accustomed to taste, flavour and texture of fresh mushrooms. Moreover, fresh mushroom has low shelf life even if it is stored at refrigerated temperature. Thus, the present work was undertaken to prepare dehydrated mushroom powder (DMF) and utilize it in the preparation of yoghurt. Yoghurt is a functional food product containing probiotic cultures and amino acids (Antontceva et al., 2018). Many manufacturers enrich yoghurts with various vitamins, minerals and natural flavour additives (Vital et al., 2015). Oyster mushroom (Pleurotus spp) extract (OME) contains many oligosaccharides and polysaccharides and is therefore considered to be a prebiotic which supports the viability of probiotics. The roles of prebiotic in improving and maintaining human health have been studied extensively (Elsayed et al., 2014, Valverde et al., 2015 and Gupta and Chaturvedi 2020). developments in prebiotics have Otherwise, heightened the need to search for another potential source of prebiotics. Mushrooms seem to be a potential candidate for prebiotics as it contains carbohydrates like chitin, hemicellulose, band βglucans, mannans, xylans and galactans simplified findings on the composition of carbohydrate in mushrooms. Due to the high consumption rate of dairy products like yoghurt, fortification of those products will effectively reduce or prevent diseases related to nutritional deficiencies. Efforts to combat nutrient deficiencies have centred on supplemental nutrient administration and addition of selected nutrients to the organic phenomenon within the sort of food fortification. Over the past several decades, and because the association between diet and chronic diseases became apparent, supplementation and fortification were also targeted at healthy individuals, with the aim of reducing their risk of future diseases like cardiovascular diseases, diabetes, and cancer 2003). Nutrition scientists (Caballero. have mentioned that fortification of food products using natural resources (fruits, cereal, etc.) is one among the simplest ways to enhance the general nutrient intake of food with minimal side effects (Nestlé, 2013). Therefore, consumers will not only benefit with the prebiotic effect of mushrooms extract, but also enjoying the medicinal benefit of it (Abd El-Razek *et al.*, 2020). This addition is typically around 15% of the total volume of the product and can provide increased acceptance, since not all consumers appreciate plain yoghurts. Furthermore, fruits cause the attenuation of the characteristic sour taste of fermented products. Therefore, the aim of this study was to gauge the nutritional value, the rheological proprieties and sensory evaluation during refrigerated storage (4°C for 15 days) of probiotic yoghurts fortified with mushroom.

2. Materials and Methods:

1. Mushroom cultivation

The P. ostreatus was cultivated on a 1:1 (w/w) mixture of rice and wheat straws (RS+WS), (Elattar et al., 2019). Straws were cut into small pieces (2-3 inches long) and soaked in water at room temperature for 1-2 hr, then rinsed with clean water 2-3 times. Their moisture content was also adjusted to 65%. Then, CaCO3 was added at a final concentration of 0.2% (w/w) of the total substrate. All substrates were filled into polyethylene bags and autoclaved at 121 °C for 80 min, then cooled down to room temperature and inoculated with 5 g spawn of P. ostreatus per 100 g of the substrate wet weight. The inoculated bags were incubated in darkness at 20-25 °C and 80-95% relative humidity for 3 weeks until the substrates were completely colonized with mycelium. Bags were punctured from the 4 sides to facilitate primordial initiation.

2. Preparation of dehydrated mushroom powder (DMP)

After cutting fresh mushrooms into 2 mm thick slices, they spread over aluminum trays in a single layer and kept overnight at -80°C, then subjected to freeze- dryer Zirbus (Vaco-5-ll Germany). The freeze dryer was programmed to operate primary drying cycle for 20 h at 0°C shelf temperature and 0.6 mbar chamber pressure, followed by secondary drying cycle at 15°C shelf temperature for 2 h and 0.4-0.5 mbar chamber pressure. The freeze-dried mushroom was electrically grounded to obtain dehydrated mushroom powder (DMP). The dehydrated mushroom powder was packed, sealed in plastic bags under vacuum and stored in a refrigerator (4°C) until used.

3. Preparation of yoghurt with different percentages of dehydrated mushroom powder (DMP):

Yoghurt was made in the Cheese Research Laboratory, Department of Dairy Science and Technology, Alexandria University. Raw buffalo milk was standardized to 7% fat in milk. Different percentages (control, 0.05, 0.1, 0.2 of DMP) were added to whole buffalo milk as different treatments. The milk was then pasteurized at 95°C for 10 min and cooled to 42°C using an Actini model Acti-Joule pasteurizer. One percent of probiotic culture (Lactobacillus acidophilus LA-5 probiotic culture nutrish LA-5 (CHR-HANSEN) was immersed to the milk and left to one hour at 42°C. Then the probiotic milk was mixed with 3% (v/v) of active commercial starter culture YoFlex- L903 (The thermophilic lactic culture type yoghurt -YoFlex- L903(CHR-HANSEN). All samples were poured into 50-mL bottles, incubated at 42 °C. The fermentation was terminated at pH 4.7±0.1 and the samples stored at 4°C for 0, 7 and 15 days for later tests (Physicochemical, texture and sensorial analysis). Dried DMP yoghurt samples using freeze- dryer Zirbus (Vaco-5-ll Germany) as mentioned previously, were used to determine their contents of minerals, amino acids and water soluble vitamins.

4. Yoghurt analysis

4.1. Physicochemical analysis of DMP yoghurt samples

Yoghurt samples were analysed for moisture using the moisture analyser (Mettler Toledo model HR73), total protein by Kjeldahl method, (AOAC, 2003). The pH of yoghurt samples was measured by macerating 20 g of yoghurt in 20 ml of deionized water using a glass electrode (Criston, Basic 20). The percent fat was determined by Gerber method, (AOAC, 2003). Crude fibre was determined according to the AOAC 2003 using sulphuric acid. Colour analyses for samples were conducted via a high performance colour measurement spectrophotometer (UltraScan®VIS Spectrophotometer, Hunter Associates Laboratory Inc., Va, USA). The instrument was first standardized using a white tile (top of the scale) and a black tile (bottom of the scale). Yoghurt sample was placed at the specimen port; the tri-stimulus values of the colour namely; L*, a* and b* were measured where: L: value represents darkness from black (0) to white (100), a: value represents colour ranging from red (+) to green (-) and b: value represents yellow (+) to blue (-) as described by Seckin and Baladura (2012). The apparent viscosity of voghurt was determined by using a digital Rotary Viscometers MYR (VR 3000-Model L, Viscotech Hispania, S.L, El Venrell, Spain). Yoghurt sample was placed in a clean dried glass beaker of 120 ml capacity. The spindle was inserted and centred in the tested sample until the fluid's level become at the immersion groove on the spindle shaft. The measurement was always carried out at 20°C by using spindle L3 after 30 seconds at speed of 12rpm. The viscosity reading was recorded as mPas (Nilsson *et al.*, 2006).

4.2.Minerals determination of DMP yoghurt samples

Metals (Magnesium, Calcium, Sodium and potassium) and heavy metals (Zinc, Copper, Iron and Manganese) were determined using Atomic Absorption Spectrophotometers Shimadzu model (AA- 6650) according to Paul *et al.*, 2014. Phosphorus presence was determined using the colorimetric method (Ch. Zinzadze. 1935).

4.3. Amino acids determination of DMP yoghurt samples

The amino acid profile of yoghurt was performed using modified PICO-TAG method (Cohen *et al.*, 1989) carried out in a HPLC system. Sample was injected and loaded on Pico-Tag amino acids column (150 x 3.9 mm) stainless steel. Detection of the phenylthiocarbamyl (PTC) derivatives was done by ultraviolet absorption measurements using a fixed wavelength (254nm) Waters detector. Samples were hydrolysed in 6 N HCl for 24 h at 110 °C under vacuum conditions and then, the hydrolysate was derivatized using the PITC method and injected on the HPLC using a sodium acetate/triethylamine/acetonitrile elution method. Each sample analysis was made in triplicate and expressed in g/100 g DM.

4.4. Water soluble vitamins content of DMP yoghurt samples

Chromatographic experiments were conducted using an Agilent 1260 infinity HPLC Series (Agilent, USA) equipped with quaternary pump, a hyper clone TM BDS C18, 130A 100 mm x 4.6mm (Phenomenex®USA) operated at 35°C. Both isocratic and binary gradients were generated using this system. Separation is achieved using a binary linear elution gradient with 25 mM NaH₂PO₄ pH = 2.5 (v/v) and methanol (HPLC grade). The injected volume was 20uL. Detection variable wavelength detector (VWD) set at 270nm. Vitamin standards were obtained from Sigma Aldrich (Milwaukee, WI).

4.5. Texture Profile Analysis (TPA) of DMP yoghurt samples

Textural properties of yoghurt were evaluated using a texture analyser (TA1000, Lab Pro (FTC TMS-Pro), USA). Yoghurt samples were measured as cups (30X30 cm), samples were allowed to stand at ambient temperature for at least 1h before testing. A two-bite penetration test was performed and operated at a crosshead speed 1 mm/sec, and penetration distance of 10 mm. Hardness, adhesiveness, cohesiveness, springiness and gumminess were evaluated in triplicate (Bourne, M 2002 and Szczesniak1963).

4.6. Sensorial evaluation of DMP yoghurt samples

Final products, which were stored at (4°C), were allowed to rest at room temperature (25°C), 10 min before evaluation. The samples were evaluated using a 10-point Hedonic scale (ISO and IDF 2009). The tested voghurts were evaluated for organoleptic characteristics; colour, taste, smell, texture, appearance, and overall acceptability supplemented by a scale of ten categories as: 1 = dislike extremely; 2 =dislike much; 3 =dislike moderately; 4 =dislike slightly, 5 = neither dislike nor like, 6 = like slightly; 7 = like moderately; 8 = like much; 9 & 10 =like extremely. The sensorial evaluation was determined using scale ranging from excellent (score = 10) to very poor (score = 0) as extremes. Ten panellists (Staff members, under graduated and graduated students) of the faculty of agriculture, Alexandria University., showed sensory evaluation on tested yoghurt samples with different concentration of DMP. Also the panellists were being asked to list any flavour defects.

4.7. Statistical analyses

All data were expressed as mean values \pm SD. Statistical analyses were performed via Statistical Package for Social Science (SPSS Version 20). Statistical analyses were performed using one-way analyses of variance (ANOVA) followed by Duncan's test. Sensory properties were analyzed statistically by two-ways analyses of variance using (ANOVA) followed by t-test (Tukey test). Differences were considered significant at p < 0.05.

3. Results and Discussions:1. Physicochemical analysis of DMP yoghurt samples

The gross chemical composition of dried mushroom powder (DMP) was illustrated in Elattar *et al.*, (2019). Buffalo's milks are used for the manufacture of yoghurt and are very widespread in countries around the Mediterranean, Middle Eastern countries, southern Russia, and the Indian subcontinent. Buffalo milk contains about twice as much butterfat as cow milk, making it highly suitable for processing various types of yoghurt and resulting in creamy textures and rich flavour profiles.

Chemical analysis:

Table 1 demonstrates that the moisture contents in yoghurt samples fortified with 0.2% DMP varied from 83.45, 83.19 and 83.13% at zero, 7 and 15 days of storage, respectively. On the other hand, the moisture contents in control yoghurt were the lowest all-over the storage time (83.39, 83.03 and 82. 77%).This might be because the increase of dry substances (DMP) in the content, strengthens the structure of the fermented milk product. There was no effect of storage period (zero, 7 and 15 days) on fat percentage. As, fibre offers a variety of health benefits and is essential in reducing the risk of chronic disease such as diabetes, obesity, cardiovascular disease and diverticulitis. The protein and crude fibre contents showed an increasing trend with the increasing of the percentage of the *P*. *ostreatus* powder (DMP) added to milk.

Physical analysis:

The yoghurt fortified with DMP concentrations (0.05, 0.1 and 0.2 %) didn't affect the rate of pH decreasing. While, for all the tested samples, the pH values after 15 days of storage showed decreased values (4.48, 4.30, 4.36 and 4.29). It was interesting to notice that, the pH of yoghurt fortified with 0.2% DMP all over the storage time (4.75, 4.33 and 4.29 at zero, 7 and 14 days of storage, respectively) were the lowest values when compared to the other tested yoghurt. These results were in concurrent with Tupamahu and Budiarso 2017, Antontceva et al., 2018 and 2019. As, the addition of P. ostreatus powder to milk increased the glycolytic activity of voghurt cultures. An addition of DMP did not affect significantly (p<0.05) changes in instrumental colour of yoghurt samples (Table 1). Compared with control voghurt, L* values (lightness or whiteness) were slightly decreased in samples with added DMP. Values for lightness were the highest in control yoghurt, this is caused by the creamy colour of DMP. This investigation was noticed previously using Hedonic test on colour by Tupamahu and Budiarso (2017). The values of a* (redness) and b* (yellowness) were not significantly affected by DMP addition, compared with control yoghurt. The a* values of tested yoghurt samples ranged from (-0.44 to -0.28, -0.45 to -0.3 and -0.45 to -0.32 at 0, 7 and 15 days of storage, respectively). On the other hand, the high DMP concentration (0.2%) had a significant effect on b* values during the storage period (8.88, 8.92 and 9.04, respectively). The increasing L*, a* and b* values during the storage period could be related to the moisture decreasing. The demonstrated viscosity in yoghurt samples differed significantly during storage period (Table 1). The yoghurt with 0.2% DMP appeared to have significant impact on yoghurt viscosity (7805, 7896 and 7965 mPs at 0, 7 and 15 days, respectively). The observed high viscosity in voghurt could be attributed to the inclusion of fibre in fermented milk (Donkor et al., 2007 and Sendra et al., 2010). While, the values of control yoghurt all over the storage period ranged from 7507 to 7523 mPs. The evolution of viscosity during storage showed continuous increase in the viscosity of yoghurt samples and attributed this increment to pH reduction during storage, allowing for gel contraction (Coggins et al., 2010). The addition of DMP in yoghurt formula led to significant

increase in the water holding capacity of the final product depending on the level of addition (results not shown).

2. Determination of minerals in dried DMP yoghurt samples

Today, yoghurt has moved from being a "health food" to being an ordinary "healthy food" that peoples of all ages enjoy (Han et al., 2012). DMP is a good source of minerals containing macro elements such as potassium, phosphorus, magnesium and sodium and micro elements such as calcium, zinc, iron, copper and manganese (Elattar et al., 2019). In DMP voghurt different micro- and macro elements were detected, the average contents, expressed as milligrams per kilograms (dry weight of mushrooms), are given in Table 2. In terms of important microelements; Calcium was 2022.2291 and 1781.9085 mg/kg for yoghurt fortified with 0.1% DMP and control, respectively after 15 days of storage. These values were superior to all the rest of tested yoghurt. While, the moderate concentrations of Calcium were noticed in all the fortified yoghurt at zero time with such DMP ratios (0.05, 0.1 and 0.2%, 1254.0877, 1348.9505, and 1438.6377 mg/kg, respectively). Zn and Fe are also considered as micronutrient which our body needed in small quantities. The body primarily uses iron as part of the red blood cell proteins myoglobin and haemoglobin, which are essential for transporting and storing oxygen, it also plays an important role in the formation of hormones, the health and development of the nervous system, and basic cell functioning (https://ods.od.nih.gov/factsheets/%20Iron-

HealthProfessional/). Iron was found as doubled concentration in sample 6 when compared with control yoghurt (31.4707 and 16.8961 mg/kg, respectively). Moreover, zinc supports normal growth and development during pregnancy, childhood, and adolescence and is required for proper sense of taste and smell (https://ods.od.nih.gov/factsheets/Zinc-HealthProfessional/).

The highest concentration of Zinc was observed in samples 2, 6 and 3 (31. 0329, 30.3651 and 29.6786 mg/kg, respectively).

Table 1: Physicochemical analysis of yoghurt samples fortified with dehydrated mushroom powder (0.05, 0.1)
and 0.2%) at zero, 7 and 15 days of storage at 4°C.

Storage time	•	Zero time			7days				15 days			
Treatment Parameter	Control	(0.0)	(0.1)	(0.2)	Control	(0.05)	(0.1)	(0.2)	Control	(0.05)	(0.1)	(0.2)
					Ch	emical p	aramete	ers				
Fat (%)	7	7	7	7	7	7	7	7	7.1	7.1	7.1	7.1
Moisture	83.39±	83.47	83.39	83.45	$83.03\pm$	$83.04\pm$	$83.04\pm$	83.19±	$82.77\pm$	83.2±	$82.87\pm$	83.13±
(%)	0.39	±0.16	± 0.14	± 0.07	0.04	0.2	0.25	0.13	0.35	0.28	0.38	0.14
Protein	4.4±	$4.59\pm$	$4.72\pm$	$4.8\pm$	$4.42\pm$	$4.30\pm$	4.36±	$4.29\pm$	$4.48\pm$	4.66±	4.79±	$4.87\pm$
(%)	0.01	0.02	0.01	0.04	0.04	0.04	0.03	0.01	0.04	0.01	0.05	0.03
Crude	$0.0\pm$	$0.34 \pm$	$0.43\pm$	$1.85\pm$	$0\pm$	0.3±	$0.38 \pm$	$1.62 \pm$	$0\pm$	$0.27 \pm$	0.36±	$1.01\pm$
fibre (%)	0.01	0.15	0.2	0.15	0.01	0.1	0.11	0.23	0.03	0.10	0.14	0.26
]	Physical	paramet	ers				
pН	4.79±	4.79±	4.79±	4.75±	4.51±	4.33±	4.4±	4.33±	$4.48\pm$	4.30±	4.36±	$4.29\pm$
-	0.05	0.3	0.07	0.06	0.01	0.069	0.0	0.05	0.03	0.04	0.03	0.01
Colour	_											
L^{*1}	_											
	87.83±		87.51	87.44	87.86±	87.66±	87.58±	87.50±	87.92±	87.72	87.63±	87.54±
. 2	0.05	±0.03	± 0.00	± 0.02	0.03	0.06	0.02	0.01	0.01	± 0.02	0.01	0.00
a* ²		-	-	-	o 1 -	o 11			o 1 -	-		
	-0.44±	0.39±	0.28±	0.33±	-0.45±	-0.41±	-0.30±	-0.35±	-0.45±	0.43±	-0.32±	-0.36±
1 + 3	0.01	0.00	0.02	0.00	0.01	0.00	0.00	0.02	0.00	0.03	0.01	0.01
b* ³	8.11±	8.55±	8.73±	8.88±	8.17±	8.58±	8.76±	8.92±	$8.00 \pm$	8.40±	8.76±	9.04±
	0.00	0.01	0.01	0.02	0.03	0.00	0.01	0.02	0.01	0.00	0.01	0.02
Viscosity	7507	7521	7652	7805	7515	7532	7726	7896	7523	7540	7836	7965
۲ ۲	±560	±325	±685	±645	±570	±765	±435	±540	±680	±720	±685	±345

^{*1}L: values (lightness or whiteness), ^{*2}a: values (redness), ^{*3}b: values (yellowness)

Potassium is necessary for the normal functioning of all cells. It controls the heartbeat, safeguards proper function of the muscles and nerves,

and is vital for synthesizing protein and metabolizing carbohydrates. Auspiciously, the tested yoghurt noticed a high concentration of Potassium in all fortified yoghurt with DMP especially samples 4 and 6 (235.3763 and 234.2995 mg/kg, respectively). Another macro element is Magnesium which is an essential mineral required by the body for maintaining normal muscle and nerve function,

preserving a healthy immune system. The superior concentration of Mg was perceived in samples 3,4 and 7 (68.0348, 68.7621 and 68.0378 mg/Kg, respectively).

Table 2. Macro and micro elements contents of dried yoghurt samples fortified with dehydrated mushroom powder (0.05, 0.1 and 0.2%) at zero and 15 days of storage at 4°C.

samples	Cu	Fe	Mn	Zn	Ca	Mg	K	Na	Р
	mg/Kg	mg/Kg	mg/Kg	mg/Kg	mg/Kg	mg/Kg	mg/Kg	mg/Kg	mg/Kg
1	1.0986	16.8961	0.6771	16.6226	468.5485	58.2351	202.2196	87.7001	152.5
2	1.4359	25.8962	1.8049	31.0329	1254.0877	66.3532	227.5798	96.5772	160
3	1.5053	21.6678	1.3230	29.6786	1348.9505	68.0348	232.7205	95.1195	160
4	1.2552	23.4967	1.0084	29.2737	1438.6377	68.7621	235.3763	107.7307	152.5
5	1.1202	22.7175	2.1560	28.6652	1781.9085	61.9657	204.4057	92.1025	170
6	1.7730	31.4707	1.9523	30.3651	1246.8549	65.2572	234.2995	95.7468	182.5
7	1.2413	23.2367	1.2829	27.8643	2022.2291	68.0378	227.9371	99.8546	152.5
8	1.1939	18.4235	0.7398	26.2500	1356.3571	66.7857	233.4490	98.2908	160

¹ control yoghurt at zero time of storage, ² yoghurt fortified with 0.05% of mushroom powder at zero time of storage, ³ yoghurt fortified with 0.1% of mushroom powder at zero time of storage, ⁴ yoghurt fortified with 0.2% of mushroom powder at zero time of storage, ⁵ control yoghurt at 15 days of storage, ⁶ yoghurt fortified with 0.05% of mushroom powder at 15 days of storage, ⁷ yoghurt fortified with 0.1% of mushroom powder at 15 days of storage, ⁸ yoghurt fortified with 0.2% of mushroom powder at 15 days of storage, ⁸ yoghurt fortified with 0.2% of mushroom powder at 15 days of storage, ⁸ yoghurt fortified with 0.2% of mushroom powder at 15 days of storage, ⁸ yoghurt fortified with 0.2% of mushroom powder at 15 days of storage.

3. Amino acids determination of dried DMP yoghurt samples

The production of yoghurt is one of the most representative examples of bacterial symbiosis, so that one stimulates the growth of the other (Courtin et al., 2004). The action of L. bulgaricus is chargeable for the hydrolysis of most the protein with the formation of free amino acids and oligopeptides. The lactobacillus, in fact, possesses an endopeptidasis (PRTB), localized on the cell surface of the microorganism with serine proteinase activity, that hydrolyzes proteins efficiently, working better at pH 5.2/5.8 (Courtain et al., 2002). The release of free amino acids is an essential process in the yoghurt production for two reasons: first, it stimulates streptococcus activity (Beshkova et al., 1998) and second, it allows the formation of compounds liable for its typical aroma. S. thermophilus growth, in fact, is stimulated by certain amino acids released by the action of the lactobacillus and actually it uses most of the amino acid amount (50-60%). The biggest amount of free amino acids is produced during the first four hours of fermentation and after words there is a decrease due to the bacterial utilization (Herve-Jimenez et al., 2008). The aromatic compounds production, however, is a result of the activity of both bacteria. The L. bulgaricus produces acetaldehyde (most accountable for the aroma), while S. thermophilus produces mainly diketones. The principal milk proteins such as casein and whey proteins constitute a favourable balance of amino acids, comprised of essential and non-essential amino acids in varying concentrations. The body needs 20 different amino acids to keep up healthiness and normal functioning. People must obtain nine of these amino acids, called the essential amino acids such as Histidine, isoleucine, leucine, methionine, phenylalanine, Threonine, Tryptophane and Valine. The present investigation revealed that Valine (3.882 mg/100g in sample 3) was the major amino acid in casein while histidine and methionine (3.578 and 2.225 g/100gm in sample 8 and 4, respectively) were second among all essential amino acids as shown in Table 3. Alanine content was found to be highest in sample 2 (5.223g/100gm) followed by glutamic and proline in samples 8 and 6 (3.899 and 2.98 g/100gm, respectively) as non-essential amino acids. However, minor differences were noticed in Leucine, Isoleucine, Cysteine and Methionine contents of all the tested samples (Table 3). Leucine plays a definite role in protein metabolism and therefore the translation initiation pathway of muscle protein synthesis. It is also involved in reversible phosphorylation of proteins that control mRNA binding to the 40S ribosomal subunit (Anthony et al., 2001). The metabolism of branched chain amino acids seems to be connected, above all with the formation of aromatic compounds such as diketones (Radke-Mitchell and Sandine, 1986), especially phase during the fermentation (30/45°C). Furthermore, it was observed that the glutamic acid is used, again by S. thermophilus, for the synthesis of arginine (Arioli et al., 2007). This could explain the decrease in Glutamic acid observed in control

yoghurt at zero time (sample1, 3.674 g/100g) compared to control yoghurt after 14 days of storage (sample 5, 1.424 g/100gm). On the other hand, all the treatment samples with mushroom powder had a high percentage of glutamic acid after 14 days of storage compared with its presence at zero time (Table 3). The decrease observed for the threonine in sample 4 and 8 (1.160 and 0.613 g/100gm), however, could be explained by the fact that this amino acid is used by both bacteria in the production of acetaldehyde, a molecule which contributes to the development of the aroma in the yoghurt (Germani *et al.*, 2014).

4. Water soluble vitamins determination of DMP yoghurt samples.

Vitamins are compounds which play a task as cofactors within the body. Fermented milk products such as yoghurt can be supposed as vitamin sources. However, owing to the capacity of some starters to synthesize B- complex vitamin that's necessary for their growth, there are different vitamin contents in yoghurts. Furthermore, evaluation of vitamins is more difficult since processes like heat treatment, incubation time, temperature and storage conditions change the vitamins content in yoghurt (Rao and Shahani 1987).

Table. 3: The profile of amino Acids g/100gm of dried yoghurt samples fortified with dehydrated mushroom powder (0.05, 0.1 and 0.2%) at zero and 15 days of storage at 4°C.

Amino acid	1	2	3	4	5	6	7	8
Aspartic	0.758	0.412	0.380	0.902	0.413	0.569	0.559	0.804
Glutamic	3.674	1.653	1.238	3.893	1.424	1.927	1.832	3.899
Serine	1.356	1.104	1.145	1.654	0.928	1.260	1.419	1.439
Glycine	0.203	0.084	0.079	0.104	0.058	0.080	0.109	0.216
histidine	3.371	2.183	2.333	1.944	1.968	2.813	2.541	3.578
Arginine	0.834	0.825	0.826	1.194	0.637	0.925	1.045	0.885
Threonine	0.578	0.664	0.764	1.160	0.591	0.844	0.748	0.613
Alanine	2.486	5.223	5.144	3.775	3.946	2.399	3.108	3.816
Proline	1.895	2.871	2.912	1.166	2.254	2.980	2.866	2.011
Tyrosine	0.590	0.988	0.927	0.767	0.776	1.084	0.839	0.626
Valine	2.689	2.532	3.882	3.249	2.899	2.791	2.548	2.853
Methionine	1.758	1.638	2.218	2.225	2.181	2.014	2.314	1.865
Cysteine	0.071	0.055	0.073	0.069	0.160	0.090	0.080	0.075
Isoleucine	0.254	0.302	0.359	0.388	0.362	0.417	0.366	0.270
Leucine	0.739	0.836	0.606	0.941	0.962	0.921	0.736	0.785
Phenylalanine	0.700	1.069	0.925	0.975	1.493	1.379	1.582	0.743
Lysine	1.165	1.837	1.355	1.382	2.239	1.693	2.067	1.236

¹ control yoghurt at zero time of storage ² yoghurt fortified with 0.05% of mushroom powder at zero time of storage, ³ yoghurt fortified with 0.1% of mushroom powder at zero time of storage, ⁴ yoghurt fortified with 0.2% of mushroom powder at zero time of storage, ⁵ control yoghurt at 15 days of storage, ⁶ yoghurt fortified with 0.05% of mushroom powder at 15 days of storage, ⁷ yoghurt fortified with 0.1% of mushroom powder at 15 days of storage, ⁸ yoghurt fortified with 0.2% of mushroom powder at 15 days of storage.

The approximate vitamins content of yoghurt samples is shown in Table 4. Vitamins C and E which act as antioxidants, cleansing the body of dangerous free radicals and toxins that can cause chronic illness. Vit. C found in significant amounts within yoghurt samples (537.0350 and 331.739 mg/kg in samples 3 and 7, respectively). During a storage of yoghurt samples (2 and 4 at zero time), Vit C decreased with a percentage of 17.31 till 54.4 % in samples 6 and 8 at 14 days, respectively. The initial Alphatochopherol (Vit E) contents in different samples varied from 0 to 18.130 mg/kg, in samples 1 and 4, respectively. After 15 days of storage, the values of Vit E were reduced. A number of factors such as oxygen, light, heat, alkali, trace minerals, and hydroperoxides can cause decomposition of vitamin E (Bramley et al., 2000).

Folic acid (Vit B9) is also abundant in yoghurt samples which established in samples 3,4 and 8 as 315.229, 474.528 and 393.484 mg/kg, respectively. It aids the body make healthy new red blood cells. Folate is also important for the synthesis and repair of DNA and other genetic material, and it is necessary for cells division.

Vitamin B6, also known as pyridoxine, that our body needs for several functions. It's significant to protein, fat and carbohydrate metabolism and therefore the creation of red blood cells and neurotransmitters. The highest value of B6 (221.089 mg/kg) found in Sample 4. Table (4) shows B2 (riboflavin) contents as affected by DMP addition on yoghurt. Slightly increasing of Vit B2 was observed after 15 days' storage. Sample 8 showed the highest riboflavin content after the end of storage.

5. Texture profile analysis of DMP yoghurt samples

Texture profile analyses of DMP yoghurt with different concentrations during the storage (0, 7 and 14 days) are demonstrated in (Fig 1A, 1B and 1C) representing hardness, adhesiveness, cohesiveness, springiness, gumminess and chewiness, respectively. Either fresh or along the storage period, enriched yoghurt with 0.05 and 0.1% DMP (Fig 1A, 1B and 1C) recorded higher values of the hardness and gumminess as compared to control yoghurt. The increased hardness may result in improvement of the yoghurt texture making it less susceptible to rearrangements

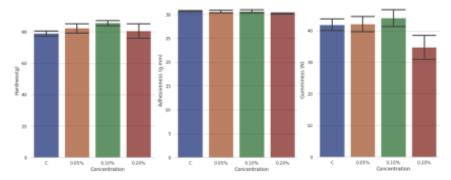
Table 4. Water soluble vitamins (mg/Kg) in dried yoghurt samples fortified with dehydrated mushroom powder (0.05, 0.1 and 0.2%) at zero and 15 days of storage at 4°C.

Vitamin name mg/Kg	1	2	3	4	5	6	7	8
Vit C	67.683	100.608	537.035	295.562	45.384	83.188	331.739	134.451
Alphatochopherol (Vit E)	0.0	8.403	12.088	18.130	1.645	4.305	6.342	6.625
Vit B2	3.623	4.325	5.911	18.973	4.565	6.328	12.562	21.234
Vit B3	0.0	0.0	0.0	0.0	0.0	8.204	0.0	0.954
Vit B6	41.033	45.064	53.304	221.089	0.0	26.616	28.0624	179.230
Vit B9	15.126	19.432	315.229	474.528	8.705	8.964	213.868	393.0484
Vit B12	0.1158	0.090	0.629	6.62166	0.862	0.8230	4.25920	6.33560

¹ control ogurt at zero time of storage ² yoghurt fortified with 0.05% of mushroom powder at zero time of storage, ³ yoghurt fortified with 0.1% of mushroom powder at zero time of storage, ⁴ yoghurt fortified with 0.2% of mushroom powder at zero time of storage, ⁵ control yoghurt at 15 days of storage, ⁶ yoghurt fortified with 0.05% of mushroom powder at 15 days of storage, ⁷ yoghurt fortified with 0.1% of mushroom powder at 15 days of storage, ⁸ yoghurt fortified with 0.2% of storage, ⁸ yoghurt fortified with 0.2% of mushroom powder at 15 days of storage, ⁸ yoghurt fortified with 0.2% of mushroom powder at 15 days of storage, ⁸ yoghurt fortified with 0.2% of mushroom powder at 15 days of storage.

within its network and consequently less susceptible to shrinkage and serum expulsion, which were previously reported (Metry and Awayss 2009 and De Souza Oliveira et al., 2012). The most pronounced effects were observed with 0.2% DMP addition. which was significantly softer than the other treatments due to dissolution in the texture of the yoghurt observed after the formation of curd compared to the other treatments. It is dissimilar to presented by Aritonang (2011). what The cohesiveness was higher in control, 0.05% and 0.1% DMP yoghurt all-over the storage period. So, it can be attributed to the compact texture of the voghurt made with 0.05% and 0.1% DMP than that made with 0.2% DMP. The obtained data from Fig (1A and B) revealed that yoghurt contained 0.2% DMP had the lowest gumminess values when compared to the other yoghurt samples. On the other hand, the highest value was noticed from yoghurt contained 0.1%

DMP, this may be due to the increase in the gel strength by the cross- linking of protein chains which led to the stabilization of the three dimensional network of the yoghurt gel (Hassan et al., 1995). The stable springiness and adhesiveness values of yoghurt containing DMP were noticed during the storage period (Fig 1A, 1B and 1C). From our results, we can observe that the addition of 0. 1% of mushroom powder showed a values of hardness, cohesiveness and gumminess higher than control yoghurt caused a more compact texture and so helped to improve the textural properties of yoghurt. Our results were incompatible with Tupamahu and Budiarso 2017 which showed that the most flavoured texture is the 1% DMP. The reason of this conflict can be attributed to the preparation method of DMP used in our study.



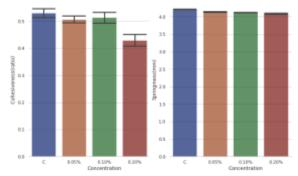


Figure 1A. Evaluation of texture parameters (hardness, Adhesiveness, Gumminess, Cohesiveness and springiness) on tested yoghurt fortified with different percentages of mushroom powder (DMP), over zero time of storage at 4°C.

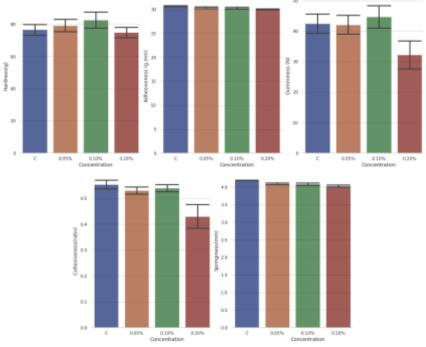
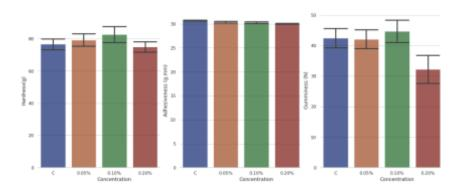


Figure 1B. Evaluation of texture parameters (hardness, Adhesiveness, Gumminess, Cohesiveness and springiness) on tested yoghurt fortified with different percentages of mushroom powder (DMP), over 7 days of storage at 4°C.



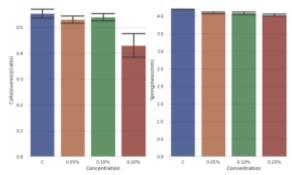


Figure 1C. Evaluation of texture parameters (hardness, Adhesiveness, Gumminess, Cohesiveness and springiness) on tested yoghurt fortified with different percentages of mushroom powder (DMP), over 14 days of storage at 4°C.

6. Sensorial evaluation of DMP yoghurt samples.

The sensory evaluations of fortified voghurt with different ratio of DMP at zero, 7 and 15 days of storage is illustrated in (table 5). Generally, there were significant differences (p<0.05) among treatments for body and texture, flavour, appearance and overall acceptability of sensory evaluation during storage. Set-style yoghurt should have smooth consistency without cracks or holes, custard like, semi solid consistency without any surface whey (Aswal et al., 2012). These mentioned characters were noticed with yoghurt fortified with DMP (0.05,0.1 and 0.2%). Table (5) and Fig (2A and 2B) revealed that, yoghurt fortified with 0.1% DMP at zero time and 7 days of storage scored the best scores of overall acceptance (9.65 and 9.1, respectively). This could be related to texture profile analysis results in Fig (1A, 1B and 1C). These results are compatible to what was obtained with Tupamahu and Budiarso (2017). On the other hand, the most overall acceptance value after 15 days of storage (Fig. 2C) was noticed in yoghurt with 0.2% DMP (9.4) when compared with added 0.05 and 0.1% DMP in Yoghurt (8.95 and 8.75, respectively). This observation can be related to the test balance between the sour and mushroom taste in yoghurt after 15 days of storage. The more addition of mushroom powder till 0.2% appeared a highly digestion of protein matrix and whey off as agree with Aritonang 2011 which observed an important role of acid in protein agglomeration, acid causes coagulation over voghurt protein thus forming a coagulation or lumps that will increase in amount as time passes.

Table 5. Sensory evaluation average of yoghurt samples fortified with different percentages of DMP (0.05, 0.1)	
and 0.2%) at zero, 7 and 15 days of storage at 4°C	

Sample	Storage	Control	0.05	0.1	0.2
paramete	ers Time				
Body and texture (10)		8.88±0.73	9±0.46	9.62±0.37	7±0.53
Flavour(10)	Zero time	8.88 ± 0.79	8.88±0.95	9.5±0.71	8.5±1.2
Appearance (10)	Ze tir	9.12±0.73	9.62±0.37	9.88±0.18	7.5±0.71
Over all acceptance (10)		8.95±2.12	9.1±1.6	9.65±1	7.9±1.67
Body and texture (10)		8.62±0.7	9±0.76	9.12±0.5	7±0.53
Flavour (10)		9±0	9.19±0.59	9.13±0.83	7.75±1.83
Appearance (10) Over all acceptance (10)	7 days	8.76±0.74 8.85±1.22	9±0.53 9.1±1.58	9±0.53 9.1±1.77	6.12±1.32 7.15±3.2
Body and texture (10)		8.26±0.83	8.76±0.74	9±0.76	9.5±0.46
Flavour (10)	15 days	8.75±1.16	9.19±0.65	8.25±1.46	9.25±0.71
Appearance (10)		8.28±0.89	8.86±0.53	8.86±0.76	9.58±0.53
Over all acceptance (10)		8.45 ± 2.58	8.95±1.49	8.75±2.31	9.4±1.36

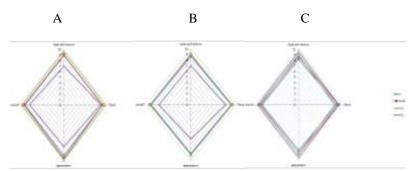


Figure 2. Sensory evaluation average of yoghurt fortified with different percentages of DMP (0.05,0.1, and 0.2) at (A) zero , (B) 7 and (C)15 days of storage at 4°C

Conclusion

The incorporation of DMP affect significantly the yoghurt quality, which relates to the texture profile analysis, nutritional values. As, the fortification of 0.1 DMP increased each Hardness and Gumminess all over the storage period. The addition of 0.1 and 0.2 provided most preferred yoghurt according to their flavour, body & texture and appearance. Conferring to the nutritional values. The antioxidant vitamins were markedly observed in yoghurt fortified with 0.1 and 0.2% DMP for Vit C. The highest values of vit B-complex was detected in yoghurt fortified with 0.1 and 0.2% MDP. So, the addition of 0.1 or 0.2% DMP on yoghurt is recommended in order to enhance the both texture and nutritional parameters of yoghurt.

Acknowledgments

This study is a part of project entitled: Vigorous mushroom fermented milk summit proceeding. Funded by the Academy of Scientific Research and Technology, Egypt. Project ID 1035.

Conflicts of Interest

The authors declare no conflicts of interest regarding the publication of this paper.

References

- Abd El-Razek, A. M., Ibrahim, A., Elattar, A. and Asker, D. 2020. Utilization of Agro-Wastes to Produce Oyster Mushroom (*Pleurotus ostreatus*) with High Antioxidant and Antimicrobial Activities. Alex. J. Fd. Sci. & Technol. Vol. 17, No. 1 : 1-15.
- Arioli S, Monnet C, and Guglielmetti S. (2007). Aspartate biosynthesis is essential for the growth of *Streptococcus thermophilus* in milk, and aspartate availability modulates the level of ureas activity. Appl Environ Microbiol; 73: 5789-96.
- Aritonang, S. N. (2011). Effect of White Oyster Mushroom Powder (*Pleurotus ostreatus*)

Addition on Goat Milk Yoghurt Quality. in *Seminar Nasional Teknologi Peternakan dan Veteriner* (Fakultas Peternakan Universitas Andalas.

- Anthony TG, Anthony JC, Yoshizawa F, Kimball SR and Jefferson LS. Oral administration of leucine stimulates ribosomal protein mRNA translation but not global rates of protein synthesis in the liver of rats. Journal of Nutrition 131: 1171-1176, 2001.
- Antontceva E., Sorokin S., Shamtsyan M., Krasnikova L. (2018) Influence of Pleurotus ostreatus preparations on fermentation products of lactic acid cultures. Journal of Hygienic Engineering and Design, Vol. 22, p. 47–52
- Antontceva E., Belyakova T., Zabodalova L. and Shamtsyan M. (2019). fortification of yoghurt with β -glucans from oyster mushroom. Foodbalt.

http://doi.org/10.22616/FoodBalt.2019.038

- AOAC (2003). Official methods of analysis, 16th ed. Association of Official Analytical Chemists International, Arlington, Virginia, U. S. A.
- Aswal P, Shukla A and Priyadarshi S. (2012). Yoghurt: Preparation, Characteticsris and recent advancements. Cibtech Journal of Bio-Protocols. 1(2):32-44.
- Beshkova D, Simova ED, Frengova GI, Zhelyazko Simov ZI and Adilov EF. (1998). Production of amino acids by yoghurt bacteria. Biotechnol Prog; 14: 963-5. 11.
- Bourne MC. (2002). Food Texture and Viscosity: Concept and Measurement. 2nd ed. Elsevier Science & Technology Books
- Bramley PM, Elmadfa I, Kafatos A, Kelly FJ, Manios Y, Roxborough HE, Schuch W, Sheehy PJA, Wagner KH. (2000). Review vitamin E. Journal of the Science of Food and Agriculture 80: 913– 938.
- Caballero, B (2003) Fortification, supplementation, and nutrient balance. Euro J. of Clini Nutrition.57, Suppl 1: S76–S78

- Cheung, P.C.K. (2008). Nutritional Value and Health Benefits of Mushrooms. In: Mushrooms as Functional Foods (Cheung, P. C. K. (Ed.)) John Wiley & Sons, Inc PP
- 71-109.
- Ch. Zinzadze. (1935). Colorimetric Methods for the Determination of Phosphorus. Ind. Eng. Chem. Anal. Ed., 7, 4, 227–230.
- Coggins P.C., Rowe, D.E., Wilson, J.C., and Kumari, S. (2010) Storage and temperature effects on appearance and textural characteristics of conventional milk yoghurt. Journal of sensory studies. 25(4): 549-576.
- Cohen, S. A.; Mewyes, M. and Travin, T. L. (1989). The Pico-Tag Method. In " A manual of advanced techniques for amino acid analysis", Millipore, USA
- Courtin P, Monnet V and Rul F. (2002). Cell-wall proteinases PrtS and PrtB have a different role in Streptococcus thermophilus/Lactobacillus bulgaricus mixed cultures in milk. Microbiology; 148: 3413-21
- Courtin P, and Rul F. (2004). Interactions between microorganisms in a simple ecosystem: yoghurt bacteria as a study model. Lait.; 84: 125-34
- de Souza Oliveira RP, Perego P, de Oliveira MN and Converti A. Effect of inulin on the growth and metabolism of a probiotic strain of *Lactobacillus rhamnosus* in co-culture with *Streptococcus thermophilus*. LWT—Food Sci Technol [Internet]. 2012; 47(2):358–63. Available from: http://dx.doi.org/10.1016/j.lwt. 2012.01.031
- Donkor, O.N., Nilmini, S., Stolic, P., Vasilijevic, T., and Shah, N. (2007). Survival and activity of selected probiotic organisms in set- type yoghurt during cold storage. International Dairy Journal. 17(6): 657-665.
- Duyff, R. (2006). American Dietetic Association's Complete Food and Nutrition Guide. 3rd Edn., Wiley and Sons, New Jersey.
- Elattar, A., Hassan, Sh. and Awd-allah, Sh. (2019). Evaluation of oyster mushroom (*Pleurotus* ostreatus) cultivation using different organic substrates. Alexandria science exchange Journal.vol.40, No.3 : 427- 440.
- Elsayed, E.A., Enshasy, E.I., Hesham, W., Mohammad, A.M., Aziz, R. (2014). Mushrooms: a potential natural source of antiinflammatory compounds for medical applications. Mediat. Inflamm. 2014, 805841 https://doi.org/10.1155/2014/ 805841, 1-15
- Enas, A.E., Sabahelkhier, M.K. and Malaz, M.M. (2016). Nutritional composition and minerals content of five species of wild edible mushroom, brought from UAE: Mushroom

considered as protein source. Int. J. Adv. Res., 4: 1108-1112.

- Germani A., Luneia R., Nigro F., Vitiello V., Donini L.M. and del Balzo V. (2014). The yoghurt amino acid profile's variation during the shelflife. Ann Ig; 26: 205-212. doi:10.7416/ai.2014.1978
- Gupta D. and Chaturvedi N. (2020) Prebiotic Potential of underutilized Jerusalem artichoke in Human Health: A Comprehensive Review. International Journal of Environment, Agriculture and Biotechnology (IJEAB) Vol-5, Issue-1, https://dx.doi.org/10.22161/ijeab.51.15 ISSN: 2456-1878
- Han X., Lee F., Zhang L. and M.R. Guo. (2012). Chemical composition of water buffalo milk and its low-fat symbiotic yoghurt development. Functional Foods in Health and Disease 2012, 2(4):86-106.
- Hassan, A.N., Frank, J.F., Farmer, M.A., Schmidt, K.A. and Shalabi, S. I. 1995. Formation of yoghurt microstructure and tree-dimensional visualization as determined by confocal scanning laser microscopy. J. Dairy Science. 78:2629-2636.
- Hayes, W.A. and Haddad, S.P. (1976) The nutritive value of mushrooms. Mushroom. J.; 30:204.
- Herve-Jimenez, L., Guillouard, I., Guedon, E., Gautier, C., Boudebbouze, S., Hols, P., Monnet, V., Rul, F. and Maguin, E. (2008). Physiology of Streptococcus thermophilus during the late stage of milk fermentation with special regard to sulfur amino-acid metabolism. Proteomics 8: 4273–4286
- ISO 22935–3 | IDF 099–3: 2009 –Milk and milk products–Sensory analysis–Part 3: Guidance on a method for evaluation of compliance with product specifications for sensory properties by scoring. First edit. ISO and IDF 2009; 2009. 7 p.
- Kurtzman, R.H. (1976) Nitration of Pleurotus sapidus effects of lipid. Mycologia.; 68: 268 – 295. Metry WA and Owayss AA. (2009). Influence of incorporating honey and royal jelly on the quality of yoghurt during storage. Egypt J Food Sci. 37:115–31. https://www.researchgate.net/publication/28325 7408.
- Nestlé Annual Report (2013) I 147th Financial Statements of Nestlé S.A
- Nilsson, L., Lyck, S., and tamime, A. (2006). Production of drinking products. In: A. Tamime Ed. Fermented Milks. Black well Sci, UK, Vol.5.
- Paul B.N., Chanda S., Das S., Singh P., Pandey B.K. and Giri. S.S. (2014). Mineral Assay in Atomic

Absorption Spectroscopy. The Beats of Natural Sciences Issue (December) Vol. 1

- Radke-mitchell, L. and Sandine, W. E. (1986). Influence of Temperature on Associative Growth of *Streptococcus therrmophilus* and *Lactobacillus bulgaricus*. J Dairy Sci. 69:2558-2568.
- Rao, D.R. and Shahani, K.M. (1987). Vitamin content of cultured milk products. Cultured Dairy Products Journal, 25(1), 6–10.
- Sendra, E., Kuri, V., fenandez-Lopez, J., Sayas-Barbera, E., Navarro, C., and Perez-Alvarez, J. (2010). Viscoelastic properties of orange fiber enriched yoghurt as a function of fiber dose, size and thermal treatment. LWT-Food Science and Technology. 43 (4): 708-714.
- Szczesniak, A. S. (1963). Classification of Textural Characteristics. Journal of Food Science, Vol. 28: 385-389.

6/18/2021

- Tupamahu I. P. Cha. and Budiarso T. Y. (2017). The effect of oyster mushroom (*Pleurotus ostreatus*) powder as prebiotic agent on yoghurt quality. Cited as: AIP Conference Proceedings 1844, 030006 (2017); https://doi.org/10.1063/1.4983433
- Valverde, M.E., Hernandez, P.T. and Paredes, L.O. (2015). Edible mushrooms: improving human health and promoting quality life. Int. J. Microbiol. 2015, 376387 https:// doi.org/10.1155/2015/376387, 1-14.
- Vital A.C.P., Goto P.A., Hanai L.N., Gomes-daCosta S.M., de Abreu Filho B.A., Nakamura C.V. and Matumoto-Pintro P.T. (2015) Microbiological, functional and rheological properties of low fat yoghurt supplemented with Pleurotus ostreatus aqueous extract. LWT-Food Science and Technology, Vol. 64(2), p. 1028–1035.