# Periphyton Algae Dynamics at the University of Lagos Shoreline In Relation To Physico-chemical characteristics

\*Onyema, I.C., Onwuka, M. E., Olutimehin, A.O., Lawal, S.T., Babalola, R.M., Olaniyi, A.J., Morgan, P. and Suberu, T.B.

\*Department of Marine Sciences, University of Lagos, Akoka, Lagos, Nigeria.

\*iconyema@gmail.com

ABSTRACT: Periphyton algae dynamics at the University of Lagos shoreline in relation to physico-chemical parameters were investigated for a period of 12 weeks (26th January – 13th April 2007). The physical and chemical factors showed weekly variation judged to be linked to tidal sea water incursion associated with the Lagos lagoon and rain events in the dry season. Water quality was brackish (mesohaline) and alkaline throughout the study. Of the 30 periphytic algal species recorded, 18 were diatoms, 9 blue-green algae, 3 green algae and 1 euglenoid species. With regard to density of species, the blue-green algae recorded 92.89%, while the green algae recorded 5.95% and the diatom and euglenoids recorded 1.11 and 0.06% respectively. Species abundance was generally higher at periods of reduced rainfall volume. It is possible that hydrological stability was favourable at this time and assisted the development of the periphyton community (January through April). Conversely micro-algal diversity generally reduced in the same period. The more important species quantitatively were Oscillatoria limnosa, Lyngbya limnetica (blue green algae) and Cladophora glomerata (green algae). The flood water inputs and regime cum dilution, probably lead to unfavorable hydrological stability. Salinity appeared to be a major factor regulating the growth and dynamics of periphytic algae on the concrete slab. Generally, increases in salinity correlated with reduction in nutrient levels, oxygen related parameters, chlorophyll a, periphytic algae diversity and abundance as the dry season advanced. Whereas Oscillatoria formosa dominated initially, it was subsequently succeeded by Lyngbaya limnetica (to a large extent) and Cladophora glomerata.

[Onyema, I.C., Onwuka, M. E., Olutimehin, A.O., Lawal, S.T., Babalola, R.M., Olaniyi, A.J., Morgan, P. and Suberu, T.B. Periphyton Algae Dynamics at the University of Lagos Shoreline In Relation To Physico-chemical characteristics. Life Science Journal 2010;7(4):40-47]. (ISSN: 1097-8135).

**Keywords:** Periphyton, water chemistry, Lagos lagoon, physico-chemical, attached algae.

#### INTRODUCTION

An intricate network of creeks, rivers and lagoons exist in south-western Nigeria which eventually connects to the sea via the Lagos harbour only, in the Lagos area. Flood waters associated with rainfall are known to enrich these coastal environments, dilute the ionic concentrations and breakdown existing environmental gradients (Olaniyan, 1969; Nwankwo, 1996; Onyema, 2008). Conversely, in the dry season, fresh water inflow is greatly reduced and seawater enters the lagoon through the harbour giving rise to marine conditions near the harbour and proximate creeks and adjoining waters (Hill and Webb, 1958; Nwankwo, 1996; Onyema, 2009).

Any object in water is a suitable foci for the attachment of algae. Algae exists in the brackish waters of the Lagos lagoon primarily as phytoplankton or periphyton when it attaches to fish fences, submerged stones on the littoral zone, foot of bridges and floating objects or materials in water (Nwankwo, 2004). Periphyton form the food base for most aquatic fauna directly or indirectly (Sladeckova, 1962; Nwankwo and Onitiri, 1992). Periphytic algae

hence are primary producers and play an important role in the trophic structure and productivity of lagoons.

Information on the periphyton algae of the Lagos lagoon is scanty. A few studies have been reported with regard to attached algae, their composition and dynamics on attached surfaces in the Lagos lagoon and environs. For instance, whereas Nwankwo and Akinsoji (1988) reported on the periphytic algae of an eutropic creek, Nwankwo and Akinsoji (1992) reported on the epiphytic community on the water hyacinth for an array of aquatic environs in Lagos. Furthermore, Nwankwo and Onitiri (1992) reported on the peiphyton community on two submerged aquatic macrophytes in Epe lagoon before the incursion of the water hyacinth to Lagos, Nigeria. Additionally, Nwankwo et. al. (1994) reported on periphyton algae on floating timberlogs in the Lagos lagoon. More recently are investigations by Onyema and Nwankwo (2006) on the epiphytic algae of a polluted tidal creek, Onyema (2007a) on the mudflat algae of the only bay in Nigeria and Onyema and Nwankwo (2009) on an incidence of substratum discolouration of part of the Lagos lagoon substratum. Studies on the food and feeding habits of fish in the Lagos lagoon complex have shown that algae (phytoplankton and periphyton) are especially important components in the diet of phytophagous fish (Fagade 1971, Fagade and Olaniyan 1972, Ikusemiju and Olaniyan 1977). Apart from the key role periphyton algae play in aquatic herbivore diet (Brook, 1975) their use in aquatic biological monitoring system has been proven (Shadeckova, 1962; Patrick 1976, 1973; Nwankwo, 2004). Moreso, the Lagos lagoon has continued to be under intensifying pressure from pollution (Onyema, 2007b, 2009; Nwankwo *et al.*, 2010).

The aim of this project was to investigate the periphyton algae dynamics on concrete slabs at the University of Lagos water front within the Lagos lagoon in relation to variations in the physicochemical characteristics.

# MATERIALS AND METHODS Description of Study Site

The Lagos lagoon has an area of 208km<sup>2</sup> and an average depth of 1.5m (FAO, 1969; Brown, 1998). It is situated in South-western Nigeria and falls within the rainforest zone, which experience a well marked dry and wet season. Two peaks of rainfall linked with excessive floods are generally associated with this area, a major peak in June and a lesser peak in September. The brackish environment is therefore a consequence of tidal seawater incursion and freshwater discharge from the adjoining creeks and rivers (Nwankwo, 1991). The University of Lagos shoreline on the Lagos lagoon (Fig. 1) is occasionally used for recreational activities which eventually constitute debris at the water front. Semi-diurnal tidal regime is operational in the area and the activities of boatmen and fishermen are high in the area. The use of brush packs (Acadja) and sand minning within the lagoon and the shoreline are also common practices.

Notable riparian flora around the shoreline include *Paspalum orbliquilare, Cocos nucifera* and *Elaeis guineesis*. Notable shore fauna include *Periopthalmus* sp., *Balanus pallidus, Uca tangeri, Sersama huzardii, Gryphea gasar, Pachymelania aurita* and *Typanotonus fuscatus* var. *radula* (Emmanuel and Onyema, 2007a).

# **Collection of Samples**

Surface water samples were collected weekly for 12 consecutive weeks (26-01-07 to 13-04-07) (every Friday) for both physical and chemical analysis with 75cl plastic container with screw cap at the University of Lagos waterfront shoreline between 13 and 16hr. The co-ordinates for collection were Longitude 3° 24' 05.72"E and Latitude 6° 31' 09.99"N. All water samples were transported directly

to the laboratory after collection for determination of water quality parameters. Periphyton samples were collected from a concrete slab at the shoreline by scrapping with a spatula at the lowest of tide and washed into a 250ml plastic container with distilled water. The scrapping for each collection was done on an area of 25cm² (5cm by 5cm) (Onyema, 2007). Samples were properly labeled and preserved with 4% unbuffered formalin in a screw capped container. A similar method have been reported by Onyema (2007a) for the Tarkwa bay mudflat investigation.

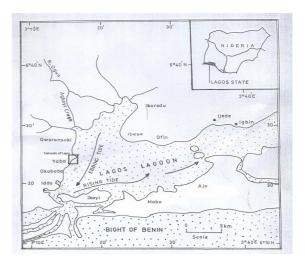


Fig. 1: Lagos lagoon showing the University of Lagos shoreline and study area.

## Biological Parameter Analysis Chlorophyll *a*

Chlorophyll a was estimated using the acetone and florimetric method as described by APHA (1998).

#### **Periphyton Analysis**

After the preservation of the periphytic sample, they were concentrated to 20ml and at least 5 drops from each sample was examined thoroughly under an Olympus binocular light microscope. The periphyton algae counts are expressed as number of species per ml. Five drops of each concentrated sample were investigated from each sample at different magnifications. Organisms were recorded as numbers of organisms per ml. Entire views of the sample mount were investigated.

Identification aids used included Hustedt (1927 - 1930), Desikachary (1959), Hendey (1958, 1964), Patrick and Reimer (1966-75), Barber and Harworth (1981), Vallandingham (1982), Whitford and Schmacher, 1973.

#### **Community Structure Analysis**

A number of ecological indices were employed to analyze the data further. They include Species richness (d), Shannon and Wiener (Hs), Equitability (j) and Menhinick (D) indices (Ogbeibu, 2005).

#### **RESULTS**

## **Physico-chemical**

Physical and chemical characteristics between 26-01-07 and 13-04-07 are presented in Table 1, Figs. 2 and 3. These parameters showed weekly variations in values as the study progressed. Whereas Depth, Air Temperature, Total Suspended Solids, Rainfall, pH, Alkalinity, Chloride, Magnesium, Total Hardness, Calcium, Salinity, Conductivity and Iron

generally increased as the study progressed, Acidity, Dissolved Oxygen, Biological Oxygen Demand, Chemical Oxygen Demand, Phosphate, Sulphate, Copper and Chlorophyll *a* recorded reduced values in the same episode. Fig. 2 shows weekly variation in Calcium, Nitrate, Sulphate, Biological Oxygen Demand and Chemical Oxygen Demand at the University Of Lagos Shoreline.

# Biological characteristics Chlorophyll a ( $\mu$ g/L)

Chlorophyll a concentration ranged from 8mg/L recorded in the  $12^{\rm th}$  week to 27mg/L recorded in the  $2^{\rm nd}$  week. The trend of values observed for this parameter was generally higher with reduced rainfall volumes and as the dry season progressed.

Table 1: Weekly Variation in Physico-Chemical Parameters at the University Of Lagos Shoreline from 26-01-07 to 13-04-07.

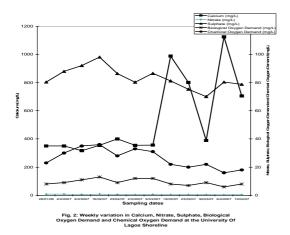
PARAMETER	26-01-07	02-02-07	09-02-07	16-02-07	23-02-07	02-03-07	09-03-07	16-03-07	23-03-07	30-03-07	06-04-07	13-04-07
Air temperature	31	32	29	30	30	32	34	33	34	32	33	31
Surface water temperature (°C)	28.8	31	30	31	30	33	29	29	31	29	31	28.9
Depth (cm) Total Dissolved	29 9560	20 10132	29 10094	26 10200	28 10095	32 7400	26.6 10098	23.5 13380	27 10030	30 7795	23 13990	20 13470
Solids (mg/L) Total Suspended	78	25	20	22	26	24	28	60.1	69	55.1	80.5	502
Solids (mg/L) Rainfall (mm)	0.0 8.4							2.5			4	
pH at 25 <sup>0</sup> C Acidity (mg/L)	7.05 6.3	7.20 6.0	7.15 6.0	7.22 5.8	7.22 5.5	7.20 5.9	7.20 6.2	7.20 6.4	7.25 6.0	7.16 6.8	7.20 5.3	7.30 6.0
Alkalinity (mg/L) Salinity (O/OO)	68 13.3	75.1 17.6	70.5 17.2	78 17.45	76.5 17.2	76.9 13.35	73.8 17.1	280 23.25	210.6 17.11	280.4 12.45	190.3 23.26	190.1 20.21
Conductivity (uS/cm)	12185	15710	15655	15810	15655	11470	15650	19520	16460	10624	18384	18488
Dissolved Oxygen (mg/L)	4.4	4.6	4.7	4.6	4.8	4.6	4.5	3.6	3.8	3.6	3.4	3.3
Biological Oxygen Demand (mg/L)	8	9	11	13	9	12	12	8	7	9	6	8
Chemical Oxygen Demand (mg/L)	23	30	35	36	28	33	31	22	20	22	16	18
Total hardness (mg/L)	3560	3560	1390.5	3562	4340	3560	3560	6950	5560	3690	9730	5560
Chloride (mg/L) Nitrate (mg/L)	10020 8.5	10020.2 8.1	10340 6.3	10370 9.3	10360 5.4	10360 4	10168 6.3	12900.1 3.8	9460.3 4.1	6880 3.6	12900.1 2.9	11180. 4
Phosphate (mg/L) Sulphate (mg/L)	0.16 80.4	0.24 88	0.18 92.1	0.22 98.1	0.10 86.4	0.08 80.3	0.14 86.6	0.08 81.2	0.06 75.3	0.10 70.1	0.15 80.4	0.06 78.8
Calcium (mg/L) Magnesium (mg/L)	350.2 654.9	350 654.9	317 145.2	355 652.4	400.2 814.6	355.1 652	356 652	988 1092.7	801.1 562.8	389 610.1	1125.2 1689.2	705.3 926.2
Zinc (mg/L)	0.003 0.18	0.004 0.18	0.004 0.20	0.004 0.16	0.004 0.20	0.003 0.22	0.004 0.24	0.004 0.26	0.003 0.22	0.003 0.25	0.004 0.20	0.003 0.28
fron (mg/L) Copper (mg/L)	0.002	0.003	0.003	0.003	0.003	0.002	0.003	0.003	0.001	0.002	0.002	0.003
Chlorophyll a (ug/L)	20	27	16	11	21	18	12	18	24	14	11	8

Table 2: The Composition and Abundance Of Periphyton Algae Dynamics at The University of Lagos Shoreline From 26/01/07 to 13/04/07.

PERIPHYTON TAXA	26-01-06	02-02-07	09-02-07	16-02-07	23-02-07	02-03-07	09-03-07	16-03-07	23-03-07	30-03-07	06-04-07	13-04-07
DIVISION: BACILLARIOPHYTA CLASS: BACILLARIOPHYCEAE ORDER I: CENTRALES												
Coscinodiscus maginatus Ehrenberg	=	-	10	-	-	-	-	-	-	-	-	-
Cyclotella menighiana Kutzing	=	5	- 25	- 70	=	5	60	-	5	-	-	-
Melosira nummuloides Agardh Paralia sulcata Ehrenberg	-	5	25 5	70 -	-	-	-	-	-	-	-	-
ORDER II: PENNALES SUB-ORDER I: ARAPHIDINEAE												
Achnanthes longipes	10	70	45	-	15	15	-	715	375	-	15	5
Synedra crystallinia Kutzing Synedra ulna Ehrenberg	5 -	5	5	15	10	-	-	30	-	-	-	-
SUB-ORDER II: MONORAPHIDINEAE Cocconeis placentula Ehrenberg	-	5	-	-	-	-	-	-	-	5	-	Ξ
SUB-ORDER III: BIRAPHIDINEAE												
Gyrosigma balticum Ehrenberg Gyrosigma spenceri Grunow		5		5		105						
Navicula bicapitata Cleve	-	3	-	-	-	105	-	=	=	5	-	-
Navicula sp.	15	15	5	5	-	-	=	20	=	=	-	-
Nitzschia amphiosus	-	10	15	-	-	-	-	-	-	-	-	-
Nitzschia clostrium Ehrenberg Pleurosigma angulatum Smith	=	5	15	=	-	=	5	-	-	-	-	-
Pleurosigma sp. Quekett	-	-	-	-	5	-	-	-	-	-	-	-
Pinnularia actosphaeria Smith	=	-	-	-	-	5	-	-	-	-	-	-
DIVISION: CHLOROPHYTA												
CLASS: CHLOROPHYCEAE												
ORDER: CLADOPHORALES												
Cladophora glomerata Kutzing	15	40	20	10	15	3300	50	180	155	5500	5	75
Cladophora sp.	-	-	-	-	5	10	5	-	35	-	15	20
Microspora sp.	-	-	-	-	-	-	5	5	-	-	-	-
DIVISION: CYANOPHYTA												
CLASS: CYANOPHYTA												
ORDER I: CHROCCOCALES												
Aphanocapsa sp.	30	45	80	45	25	-	140	70	80	15	-	5
ORDER II: HORMOGONALES												
Lyngbya limnetica Lemmerman	95	13200	20920	5500	6600	1650	9900	2200	1650	3300	645	530
Lyngbya martensiana Meneghini	5	13200	20720	10	0000	8250	<i>)</i>	2750	75	5500	043	550
Oscillatoria chelabyea Gomont	-	_	_	-	_	10	_	-	-	-	_	_
Oscillatoria formosa Bory	11000	26400	13200	6600	3850	-	1650	-	1650	70	10	-
Oscillatoria limnosa Agardh	-	-	-	5	15	=	15	10	20	-	-	-
Phormodium tenue Meneghini	=	-	-	-	-	-	10		-	-	-	-
Scytonema crustaceum Agardh	-	-	5	-	-	-	-	-	-	-	-	-
Spirulina plantensis Geitler	-	-	=	=	5	=	=	=	=	=	=	=
DIVISION: EUGLENOPHYTA												
CLASS: EUGLENOPHYCEAE ORDER: EUGLENALES												
Eutreptia sp.	-	=	90	Ξ	Ξ	Ξ	=	=	=	=	Ξ	=
Species Diversity (S)												
Abundance (N)	8	13	14	10	10	9	10	9	9	7	5	5
	11175	39810	34440	12265	10545	13350	11840	5980	4045	14395	690	635

Table 3: Periphyton community composition parameter.

	26-01-06	02-02-07	09-02-07	16-02-07	23-02-07	02-03-07	09-03-07	16-03-07	23-03-07	30-03-07	06-04-07	13-04-07
Bio-index	4	8	0	Ä	4	0	8	Ť	61	₩.	•	7
Total species diversity (S)	8	13	14	10	10	9	10	9	9	7	5	5
Total abundance (N)	11175	39810	34440	12265	10545	13350	11840	5980	4045	14395	690	635
Log of Species diversity (Log S)	0.90	1.11	1.15	1.00	1.00	0.95	1.00	0.95	0.95	0.85	0.70	0.70
Log of abundance (Log N)	4.05	4.60	4.54	4.09	4.02	4.13	4.07	3.78	3.61	4.16	2.84	2.80
Shannon-Wiener Index (Hs)	0.04	0.29	0.32	0.34	0.31	0.42	0.24	0.52	0.57	0.48	0.14	0.26
Menhinick Index (D)	0.04	0.27	0.08	0.09	0.10	0.08	0.09	0.12	0.14	0.06	0.19	0.20
Margalef Index (d)	0.75	1.13	1.24	0.96	0.97	0.84	0.96	0.92	0.96	0.63	0.61	0.62
Equitability Index (j)	0.05	0.26	0.28	0.34	0.31	0.44	0.24	0.55	0.59	0.57	0.20	0.37
Simpson's Dominance Index (C)	0.97	0.55	0.52	0.49	0.53	0.46	0.72	0.36	0.34	0.34	0.88	0.71



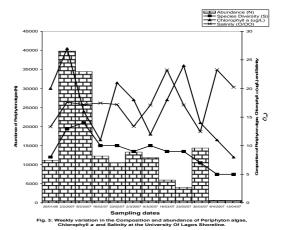
#### **Biological Characteristics**

The periphyton algae dynamics at the University of Lagos shoreline between 26th of January till 13<sup>th</sup> April 2007 are represented in Table 2. Throughout the sampling period four classes of periphytic algae were identified at the study site. They are: Cyanophyceae (blue green algae), Bacillariophyceae (diatoms), Chlorophyceae (green algae) and Euglenophyceae (euglenoid). Diatoms were clearly the dominant algae group in terms of diversity with the pennate form being more abundant in term of diversity. More taxa occurred in the 3rd week. The more abundant genera were Lyngbya limnetica (41.6%), Oscillatoria formosa (40.5%), Lyngbya martensiana (10.43%), Aphanocapsa (0.29%) and Achnanthes longipes (0.8%). Species diversity (S) and abundance of individual organisms (N) generally increase as the dry season becomes more pronounced. Fig 3. shows the weekly composition and abundance of Periphyton algae,

Chlorophyll a and Salinity at the University of Lagos Shoreline.

#### Community structure analysis

Weekly variation occurred in all indices investigated. Generally higher values were recorded between the 1<sup>st</sup> week and the 10<sup>th</sup> week for most parameters. Table 3 shows the periphytic community composition parameters for the study.



# DISCUSSION

The observed variation in the physicochemical characteristics of the Lagos lagoon agrees with earlier records (Nwankwo, 1996, 1998; Onyema *et al.*, 2006, 2007, 2008). Physical and chemical factors in the Nigeria coastal waters create serious environmental limitations and have influence on organism, development and diversity (Nwankwo, 2004).

Hitherto most studies on the physicochemical parameters and mirco-algal composition of the lagoon area have reported from monthly not weekly samplings. Hence a more subtle trend for the variation of these parameter are elucidated by this study. For instance, the physico-chemical characteristics reflected more of the influence of semi-diurnal tidal regime viz-a-viz rain events periodically. Additionally, the pH was observed to be alkaline throughout the study. A number of authors have reported high temperatures and alkaline pH in our coastal waters (Nwankwo, 1996, 1998; Nwankwo and Kasimu-Iginla, 1997; Onyema et al., 2006, 2007, 2008, 2009). High pH levels observed in coastal waters of Nigeria has been linked to the buffering effects impacted by tidal inflow of sea water (Onyema et. al., 2003).

Whereas pH values generally increased with the dry season along with Calcium, Magnesium among others, Biological oxygen demand, Chemical oxygen demand, Nitrate, Sulphate and Phosphate showed a decline in the same period. Consequently, a negative association. Conductivity values also increased all through the period. These were likely occurrences influenced by the reduction / cessation of flood waters during the dry season. Similar observations were made by Onyema (2008).

The increase in biomass in terms of numbers of the periphytic algae in the dry season may be due to the relative stability of the lagoon water with regards to flow conditions and higher transparency which enhanced light penetration and hence greater periphyton production in the lagoon during the dry season. According to Onyema and Nwankwo (2009), increased insolation, especially reaching the lagoon floor, low salinity, absence of flood conditions, suitable sediment type (fine medium sand) and high nutrient (PO4 - P > 0.24 mg/L; NO3 - N > 4.40mg/L) levels possibly encouraged the algal proliferation and subsequent substratum discoloration of the Lagos lagoon. Onyema and Nwankwo (2006) also reported a high abundance of epipelic algal forms in the dry months at the polluted Ijora creek in Lagos. Flooding associated with the wet season probably dislodges attached algae, increased turbidity, reduce light penetration and limited growth of periphyton algae on fish fences in the Lagos lagoon (Nwankwo and Amuda, 1993).

Diatoms dominated the concrete slabs periphytic community with regards to diversity possibly because of their ability to develop rapidly on newly submerged surface or due to their ability to successfully adapt to fresh / saline water habitats (Kadiri, 2010). Similar observations have been made in the coastal water of south-western Nigeria

(Nwankwo and Akinsoji 1992) and in Lake Volta, Ghana (Obeng Asamoa, 1977).

The abundance of diatoms could also suggest their use as indicators. According to Vanlandingham (1982), diatom communities are not indigenous to waters of radically excess pollution and are thus valuable in the indicators community concept. Similarly, Onyema (2007) is of the view that algae in water satisfy conditions to qualify as suitable indicators capable of quantifying changes in water quality. More so micro algal components respond rapidly to perturbations and are suitable bioindicators of water condition. The possession of a raphe has been described as an asset in pennate diatoms (Nwankwo and Akinsoji, 1989; Onyema and Nwankwo, 2006). They are more likely to attach to the concrete surface if favourable conditions exist. This may have contributed to the predominance of pennate forms on the concrete slabs. This may also explain the occurrence of some centric species usually observed in the lagoon plankton (Nwankwo, 1988, 1996; Onyema et al., 2003, 2007). These members may be termed visitors as they are not usually known components of attached micro-algal assemblages. Furthermore, the occurrence of Coscinodiscus and Cyclotella species which are well known planktonic forms may be an indication that some organisms may have been trapped in the mesh formed by already existing periphytic community. A mesh of Beggiatoa alba (an algal-like bacteria) have been reported by Onyema and Nwankwo (2006) to 'filter' and retain planktonic organism previously and continuously in the plankton. This takes place over time and may contain species / communities that were more prominent in the immediate past in the plankton spectrum. Hence a way of biologically assessing the past situations with trapped planktonic forms. Lyngbya limnetica, Cladophora glomerata and Oscillatoria formosa were the key species recorded for this study in terms of numbers and are known periphytic forms (Vanlandingham, 1982; Nwankwo et al., 1994). These species are also known to exist is fresh and brackish water situations (Nwankwo, 2004; Onyema, 2008; Nwankwo et al., 2010).

The abundance of Lyngbya limnetica, Cladophora glomerata and Oscillatoria formosa confirm the polluted nature of the Lagos lagoon. This agrees with Nwankwo (2004) who noted that Oscillatoria formosa and Lyngbya limnetica are pointers to moderate to high levels of organic pollution. It is possible that as the dry season progressed and salinity and pH generally rose, the amount of nutrients and pollution (nitrate, phosphate, chemical and biological oxygen demand) generally reduced. The chlorophyll a levels also followed the

general downward trend of the nutrients and oxygen related parameters (Biological oxygen demand and Chemical oxygen demand). Connectedly, this trend also correlated positively with the periphytic algae diversity and abundance on the artificial (slab) surfaces.

#### REFERENCES

- 1. Barber, H.G. and Harworth, E.Y. (1981). A guide to the morphology of diatom frustule. *Freshwater Biol. Assoc. Publ*; **44**: 9-11.
- 2. Brown, C.A. (1998). Distribution and population dynamics of an estuarine population of *Aloidis trigona* Hinds (Bivalvia). *Acta. Hydrobiol.* **40**(4): 227 237.
- 3. Desikachary, T.V. (1959). *Cyanophyta*. Indian Council of Agric. Research, New Delhi, 686pp.
- 4. Emmanuel, B.E. and Onyema, I.C. (2007). The plankton and fishes of a tropical creek in southwestern Nigeria. *Turkish Journal of Fisheries and Aquatic Sciences*. **7**: 105 114.
- 5. F.A.O. (1969). Fisheries survey in the Western and mid-western region of Nigeria. F.A.O/SF:74 |NIR6.142 pp.
- 6. Hendey, N.I. (1958). Marine diatom from West African ports. *Journal of royal microscopic society*. **77:** 28-88.
- Hendey, N.I. (1964). An introductory account of small-algae of British coastal water. Fishery investigation series V bacillariophyceae, London, IIMSO, 317pp.
- 8. Hill, M.B., Webb, J.E. (1958). Lagos lagoon II. The topography and physical features of Lagos harbour and Lagos lagoon. *Philosophical Transaction of Royal Society, London.* **241**: 307-417.
- 9. Ikusemiju, K. and Olaniyan, C.I.O. (1979). The food and feeding habit of the Catfishes *C. Walksi, C. filamentous* (Boulonger) in the Lekki lagoon, Nigeria. *Journal of fish biology*, **10:**105-112.
- 10. Kadiri, M.O. (1998). They bop, they sink: Nature's energy charger and aquatic environment purifier. Inaugural lecture Seris 108. univer5sity of Benin, Nigeria. 97pp.
- 11. Lee, R.E. (1999). *Phycology*. Cambridge University Press, New York. 614pp.
- 12. Nwankwo, D. I. (1988). A preliminary Check-List of Planktonic Algae of Lagos Lagoon. *Nigerian Journal of Basic and Applied Sciences* 2(1): 73 85.
- 13. Nwankwo D. I. (1991). Periphyton Algae on Fish Fences 'ACADJA' in a Tropical open Lagoon. *International Journal of Ecology and Environmental Sciences.* **17:** 1 10.

- Nwankwo, D. I. (1995). Euglenoids of some Polluted Storm-water Channels in Lagos, Nigeria. *Tropical Freshwater Biology* 4: 29 – 39.
- 15. Nwankwo, D. I. (1996). Phytoplankton diversity and succession in Lagos Lagoon. Nigeria. *Archiv Fur Hydrobiologie*. **135** (4): 529 542.
- 16. Nwankwo, D.I. (1998). The influence of sawmill wood wastes on diatom population at Oko-baba, Lagos, Nigeria. *Nigerian journal of Botany.* **11**: 15 24.
- 17. Nwankwo, D.I. (2004). The Microalgae: Our indispensable allies in aquatic monitoring and biodiversity sustainability. University of Lagos Press. Inaugural lecture series. 44pp.
- 18. Nwankwo, D.I. and Akinsoji, A. (1989). The benthic algal community of a sawdust deposition site in Lagos lagoon. *International Journal ecology environmental science*. **15:** 197-204.
- 19. Nwankwo, D.I. and Akinsoji, A. (1992). Epiphytic community of water hyacinth *Eichhornia crassipes* (Mart.) solms in coastal waters of South western Nigeria. *Arch. Hydrobiol.* **124:** 501-511.
- 20. Nwankwo D. I. and Onitiri, A.O. (1992). Periphyton (Aufwuchs) Community on submerged aquatic macrophytes in Epe Lagoon, Nigeria. *Journal of Agriculture Science and Technology*. **2**(2): 135 141.
- 21. Nwankwo, D.I. and Amuda, S.W. (1993). Periphytic diatom of three floating aquatic macrophytes in a polluted South-western creek. International Journal ecology environment science, 19: 1-10.
- Nwankwo, D. I., Abosede A. O. and Abdulrasaq, Y. (1994). Floating Timber Log as substrate for periphyton Algae in the Lagos Lagoon, Nigeria. Polskie Archiwum Hydrobilogii. 41(4): 419 – 430
- **23.** Nwankwo, D.I., Chukwu, L.O., Onyema, I.C. (2010). The hydrochemistry and biota of a thermal coolant water stressed tropical lagoon. *Nature and Science.* **8(1):** 18 32.
- 24. Obeng-Asamoa, E.K. (1977). A limnological study of the agram of volta lake. *Hydrobiologia*, **55:** 257-264.
- 25. Olaniyan, C.I.O. (1969). The seasonal variation in the hydrology and total plankton of the lagoons of South western Nigeria. *Nigeria journal of Science*. **3(2):** 101-129.
- **26.** Onyema, I.C. (2007a). Mudflat microalgae of a tropical bay in Lagos, Nigeria. *Asian Journal of Microbiology, Biotechnology and Environmental Sciences.* **9 (4)**: 877 883.
- 27. Onyema, I.C. (2007b). The phytoplankton composition, abundance and temporal variation

- of a polluted estuarine creek in Lagos, Nigeria. *Turkish Journal of Fisheries and Aquatic Sciences*. 7: 89 96.
- 28. Onyema, I.C. (2008). Phytoplankton biomass and diversity at the Iyagbe lagoon Lagos, Nigeria. Ph.D Thesis of the University of Lagos, Akoka. Department of Marine Sciences. 266pp.
- 29. Onyema, I.C. (2009). *Pollution and the ecology of coastal waters of Nigeria*. Dolps and Bolps
- 30. Investment Limited, Lagos, Nigeria. 216pp.
- 31. Onyema, I.C. (2009b). Notes on the existence of an additional lagoon in South-western Nigeria: Apese Lagoon. *Journal of American Science*. **5**(4):151-156.
- 32. Onyema, I.C. (2009c). The Water Chemistry, Phytoplankton Biomass (Chlorophyll *a*), Episammic and
- 33. Periphytic Algae of the Apese Lagoon, Lagos. *Report and Opinion*. **1**(5): 31 40.
- 34. Onyema, I.C. and Nwankwo, D.I. (2006). The epipelic assemblage of a polluted estuarine creek in Lagos, Nigeria. *Pollution Research.* **25**(3): 459 468.
- 35. Onyema, I.C., Nwankwo, D.I. (2009). An incidence of substratum dicolouration in a tropical West African lagoon. *Journal of American Science*. **5**(1): 44 48.
- 36. Onyema, I.C., Nwankwo, D.I. and Oduleye, T. (2006). Diatoms and dinoflagellates of an estuarine creek in Lagos. *Journal of Scientific Research Development*. **10**: 73 82.
- 37. Onyema, 1.C., Okpara, C.U., Ogbebor, C.I. Otudeko, O. and Nwankwo, D.I. (2007). Comparative studies of the water chemistry

- characteristics and temporal plankton variations at two polluted sites along the Lagos lagoon, Nigeria. *Ecology, Environment* and *Conservation*. **13**(1): 1-12.
- 38. Onyema, I.C., Nwankwo, D.I., Owolabi, K.O. (2008). Temporal and spatial changes in the phytoplankton dynamics at the Tarkwa-bay jetty in relation to environmental characteristics. *Ecology, Environment* and *Conservation*. **14**(4): 1 9.
- 39. Onyema, I.C., Nkwoji, J. A. and Eruteya, O.J. (2009). The Water Chemistry and Plankton Dynamics of a Tropical High Energy Erosion Beach in Lagos. *Journal of American Science*. **5**(7): 13 34.
- Onyema, I.C., Otudeko, O.G. and Nwankwo, D.I. (2003). The distribution and composition of plankton around a sewage disposal site at Iddo, Nigeria. *Journal of Scientific Research Development.*7: 11-24.
- 41. Patrick, R. and Riemer, C.W. (1966-1975). The diatom of the United States 2 vols. Monograph of the academy of natural science. Philadephia.
- 42. Sladeckova, A. (1962). Limnology method for the periphyton (Aufwuchs) community. *Botanical review.* **28:** 286-350.
- 43. Vanlandigham, S.L. (1982). Guide to the identification and environmental requirement and pollution tolerance of fresh water blue green algae (Cyanophyta). U.S. Environmental protection agency, EPA -60.
- 44. Whitford, L.A and Schmacher, G.H. (1973). *A manual of fresh water algae*. Sparks Press, Raeigh. 324pp.

8/1/2010