Oral Health Knowledge and Attitude of Caregivers and Oral Health Status of Children with Hearing Impairment

Mariam A H Khalaf⁴; Kamal E M El-Motayam²; Randa Y Abd El-Gawad³ and Abir A Omara⁴

¹Pediatric Dentistry and Dental Public Health, Faculty of Oral and Dental Medicine, Cairo University.

khalaf.mariam@gmail.com

Abstract: Aim: This study was carried out to determine the prevalence of oral health problems and treatment needs of children with hearing loss, and to assess the parents' and/or caregivers' attitude and knowledge towards oral health care. Subjects and Methods: This study was performed on a hundred children and their parents, attending the Hearing and Speech Institute, Imbaba, Giza, for audiological examination. The age of the children ranged between 3-12 years old. Data was collected through a questionnaire-based survey; the children were examined for dental caries experience, unmet treatment needs, oral hygiene level, dental occlusion, oral habits and teeth abnormalities. The history of dental visits and frequency of tooth brushing were recorded. The dmf, def and DMF indices were used for caries assessment and the OHI-S was used for oral hygiene assessment. The oral health attitudes and behavior of parents were recorded using the HU-DBI questionnaire.

[Mariam A H Khalaf; Kamal E M El-Motayam; Randa Y Abd El-Gawad and Abir A Omara. **Oral Health Knowledge and Attitude of Caregivers and Oral Health Status of Children with Hearing Impairment.** *J Am Sci* 2015;11(5):73-80]. (ISSN: 1545-1003). http://www.jofamericanscience.org. 10

Keywords: hearing loss, oral health, attitude, behavior

1. Introduction:

Hearing loss is the most common sensory deficit in childhood. At least 2-3 children per thousand have some level of permanent congenital hearing loss. (1,2)

Studies in Egypt showed a higher prevalence, where the age group 0-4 years had a high frequency of hearing loss 22.4- 23.11%, and between 6-12 years was 10- 12.19%. Heredity and infection were pointed as the main etiologies of hearing loss in Egypt. (3,4)

Infants and young children with permanent hearing loss almost always experience delayed development of speech, language and cognitive skills, which results in slow learning and difficulty progressing in school. (2)

Several studies have shown that the best predictors for proper cognitive, language, communication, social and emotional development are: neonatal screening and early detection of hearing loss, high level of parental participation, use of hearing aids and early cochlear implantation. (5-10)

Children with developmental disabilities often have unmet complex health care needs as well as significant physical and cognitive limitations. Children with more severe conditions and from low-income families are particularly at risk with high dental needs and poor access to care. Characteristically, it has been reported, 'dental treatment is the greatest unattended health need of the disabled'. (11-13)

Parents are the principal decision makers in matters of healthcare for children; thus, they play an imperative role in achieving the best oral health outcomes for their young children. It's therefore expected that preventive oral health behavior of parents would influence their children's behavior in adapting preventive oral health practices as they grow along, and also their treatment choices. (14-16)

2. Subjects and methods:

The target population in this study was a hundred children and their parents attending the Hearing and Speech Institute, Imbaba, Giza, for audiological examination

All children had to be diagnosed as having any degree of hearing loss to be included. Their age ranged between 3-12 years old. They were selected irrelevant to their gender i.e. females and males were included. Patients free from any systemic disease or medical conditions other than hearing loss were included.

The hearing assessment by audiological evaluation was performed through tympanometry, audiometry, and auditory brain stem response (ABR).

The patients' use of hearing aid was determined as monoaural or binaural, regular or irregular, and the age at which the patient started using the aid.

Informed consents were obtained from the parents, after explaining the aim of the study. Data was collected through a questionnaire-based survey,

²PediatricDentistry and Dental Public Health, Faculty of Oral and Dental Medicine, Cairo University.

³PediatricDentistry and Dental Public Health, Faculty of Oral and Dental Medicine, Cairo University. ⁴Fellow of Audiology, Hearing and Speech Institute.

where assessment of dental caries and oral health status for each child was performed using a patient assessment chart.

The children were examined for dental caries experience, unmet treatment needs, oral hygiene level, dental occlusion, oral habits and teeth abnormalities. The history of dental visits and frequency of tooth brushing were recorded.

The dmf, def, DMF and def+DMF indices were used for caries assessment, UTN index for unmet treatment needs and the OHI-S was used for oral hygiene assessment. (17-22)

Oral health attitudes and behavior of parents or caregivers were recorded using the Hiroshima University- Dental Behavioral Inventory (HU-DBI). The English version of the questionnaire was used, which was developed by **Kawamura** *et al.*, 1988. Two additional items were added by the examiner to assess the oral hygiene behavior and diet knowledge of the parents. The questionnaire was translated into Arabic. (23, 24)

The children were examined on an ordinary chair in the audiology clinic using a hand torch for illumination. All were examined by a single examiner, using disposable mirrors and dental explorers.

Data was tabulated, and statistical analysis was performed using Chi square comparison test, Pearson's or Spearman's correlation tests and independent t-test.

3. Results:

Age and Gender distribution of the children: (figure 1)

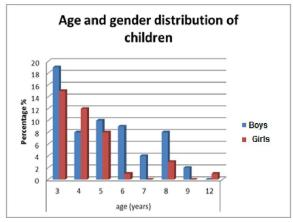


Figure (1): Bar chart showing description of age and gender distribution of the children under study

Oral Health Status:

• Regarding the caries experience, 48% of the children included in this study had dental caries. The mean values of dmf, def, DMF and def+DMF were (3±4, 5±4, 0±1 and 5±4), respectively.

• Regarding the unmet treatment needs, the mean percentage of UTN index was 64.5±42.67%, as shown in table (1).

Table (1): Description of caries indices and UTN index of the children under study:

	M	±SD
d	2	4
m	0	0
e	1	2
f	0.10	0.539
D M	0	1
M	0	0
F	0	0
dmf	3	4
def	5	4
DMF	0	1
def+DMF	5	4
UTN%	64.5	42.67

- Regarding the oral hygiene of the patients, the mean values of the CI-S score and DI-S were (0 ± 0) and (0 ± 0) , respectively.
- The OHI-S scores were good in 76%, and fair in 24% of the patients, with a mean value of 1.18±0.59, as shown in figure (2).

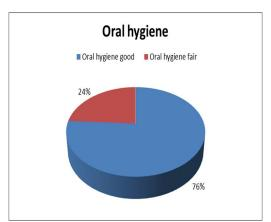


Figure (2): Pie chart showing description of oral hygiene level of the children under study

- Malocclusion was found in 51% of the patients, while 41% exhibited abnormal oral habits and 14% had teeth abnormalities.
- The percentage of children with a previous history of dental visits was 21%, while 79% never visited the dentist.
- \bullet The frequency of toothbrushing among the children was 5%, 32% and 63%, for regular, irregular and no toothbrushing, respectively.
- The children were divided according to the frequency of hearing aid use into three groups: regular, irregular and no use of aid. Their percentages were 23%, 33% and 44%, respectively.

Regarding the comparison between the frequency of hearing aid use of the children with hearing loss, to their history of dental visits and frequency of toothbrushing, there was no significant difference with neither of history of dental visits nor the frequency of toothbrushing, as shown in figures (3, 4).

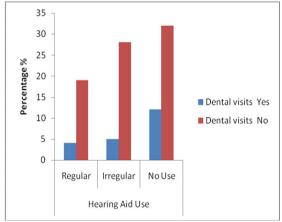


Figure (3): Bar chart showing comparison of frequency of hearing aid use to the history of dental visits of children under study

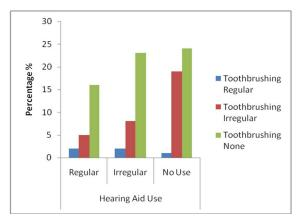


Figure (4): Bar chart showing comparison of frequency of hearing aid use to the frequency of toothbrushing of children under study

• The children were divided according to the severity of hearing loss into 3 groups: mild and moderate, moderately severe and severe, and severe to profound and profound. Their percentage was 15%, 26%, and 59% respectively.

Regarding the comparison between these groups of children, to their unmet treatment needs index, a significant difference was found with the mild and moderate, and the severe to profound and profound groups (ρ <0.05), as shown in figure (5).

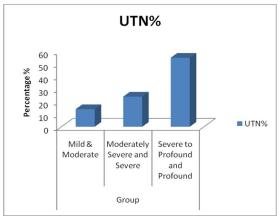


Figure (5): Bar chart showing comparison of groups with different severity of hearing loss to the unmet treatment needs of children under study

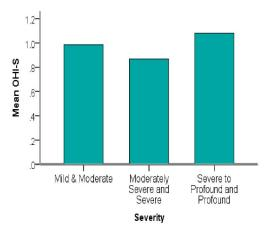


Figure (6): Bar chart showing comparison of groups with different severity of hearing loss to the mean OHI-S of children under study

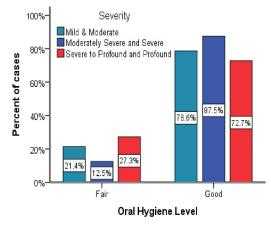


Figure (7): Bar chart showing comparison of groups with different severity of hearing loss to the oral hygiene levels of children under study

Regarding the comparison between these groups of children, with the OHI-S index and the oral hygiene

level, there was no significant difference with neither of the OHI-S index nor the oral hygiene level, as shown in figures (6, 7).

The results of the HU-DBI questionnaire were as follows: (table 2).

Table (2): Description of parent's attitude, behavior, self-reported oral health and diet knowledge:

	T-4-1	Gender	
	Total Score	Male Percentage	Female Percentage %
Item (3) I worry about the color of my teeth.	0	2	2
Item (6) I think I cannot help having false teeth when	I ₁	11	11
am old.	2	20	11
Oral Health Attitude Item (7) I am bothered by the color of my gums.	3	15	10
Item (13) I worry about having bad breath. Item (14) It is impossible to prevent gum disease wit toothbrushing alone.	h4	8	4
Missing value		6	
Item (4) I have noticed some white sticky deposits of	n0	9	3
my teeth.	1	9	17
Item (9) I brush each of my teeth carefully.	2	20	10
Oral Hygiene Item (10) I have never been taught professionally ho	w <mark>3</mark>	15	7
Behavior to brush. Item (12) I often check my teeth in a mirror afte brushing. Item (A) I brush my teeth twice daily or more.	4	7	3
Self-reported Oral Item (2) My gums tend to bleed when I brush my teetl	n. 0	33	27
Health Oral Item (15) I put off going to the dentist until I have toothache.	^{'e} 1	26	14
Item (B) I know that carbohydrates are cariogen	ic0	20	16
Knowledge foods.	1	39	25

- Parent's oral health attitude, oral hygiene behavior, self-reported oral health and dental visits, and diet knowledge were compared and correlated with unmet treatment needs, OHI-S, dental occlusion, oral habits and teeth abnormalities of the children under study.
- O A weak positive correlation was found between the parent's oral health attitude and oral hygiene behavior in relation to dental occlusion and teeth abnormalities of the children.
- o A weak positive correlation with a significant difference was found between the diet knowledge of the parents and the unmet treatment needs of the children.
- $\,\circ\,$ A weak positive correlation was found between the parents' self-reported oral health and

dental visits with unmet dental needs, OHI-S, dental occlusion, and teeth abnormalities of the children.

- o A weak negative correlation was found between the parent's oral health attitude and oral hygiene behavior in relation to unmet treatment needs, OHI-S, and oral habits of the children.
- o A weak negative correlation was found between the parent's diet knowledge in relation to OHI-S, dental occlusion, oral habits and teeth abnormalities of the children.
- Regarding the total score of the HU-DBI, the mean value was 4.6±1.65, indicating poor oral health attitude and behavior. There was no significant difference between male and female parents' scores, as shown in table (3).

Table (3): Comparison of parent's gender in relation to HU-DBI score:

	Gender	M	±SD	ρ-value	
Total score	Male	4.67	1.863	0.717	
	Female	4.52	1.578	0.717	

- o A weak positive correlation was found between the parent's total score in relation to the unmet treatment needs of the children.
- o A weak positive correlation with a significant difference was found between the parent's

total score in relation to the teeth abnormalities of the children.

o A weak negative correlation was found between the parent's total score in relation to the

OHI-S, dental occlusion, and oral habits of the children.

4. Discussion:

The results of this study showed that almost half of the patients with hearing loss under study had a caries experience, almost similar to the results obtained in India by Kamatchy et al., 2003 and Suma et al., 2011^(25,26), higher than those obtained previously in the studies conducted in Egypt by El Deeb, 2011⁽²⁷⁾, Iran by Ajami et al.,2007⁽²⁸⁾ and India by Reddy et al.,2013⁽²⁹⁾, and lower than those obtained in the studies conducted in Saudi Arabia by Al-Qahtani and Wyne, 2004⁽³⁰⁾ and in India by Avasthi et al.,2011⁽³¹⁾.

Regarding the unmet treatment needs, almost two thirds of the children under study had unmet treatment needs, which agrees with the results recorded in Kuwait by **Shyama** *et al.*,201⁽³²⁾, and in India by **Suma** *et al.*,2011and **Jain** *et al.*,2013^(26,33), where the largest component was the decayed component and the filled component was far lower.

Our results can be explained by lack of knowledge about caries prevention practices, lack of motivation, the low priority given to oral health care in the society, the restricted ability of these children to respond to instructions, and sometimes their inability to complain when there is mild pain; which causes the condition to go unnoticed until it reaches the acute phase. Also the low socio-economic status of the children included in this study; a factor that many studies had correlated to high levels of caries and poor oral hygiene. Moreover, oral health needs are competing with the already burdensome chronic health condition (Reisine and Psoter, 2001, Rao et al., 2005, Jain et al., 2008, Oredugba and Akindayomi, 2008 and Jain et al., 2013)^(34-37,33).

Regarding the oral hygiene, most of the patients had good level of oral hygiene. This result was better than those recorded in most previous studies where most patients showed a fair to poor level of oral hygiene (El Deeb, 2011, Al-Qahtani and Wyne, 2004, Rao et al., 2005 and Reddy et al., 2013)^(27,30,35,29). This may be explained by the fact that most of the children included in our study were in the primary dentition stage, while the children included in the studies mentioned above were mostly in the mixed and permanent dentition stages. Rao et al., 2005⁽³⁵⁾ observed that the mean OHI-S increased from primary dentition towards mixed dentition.

Regarding the comparison between the frequency of hearing aid use of the children with hearing loss, to their history of dental visits and frequency of toothbrushing, there was no significant difference with neither history of dental visits or the frequency of toothbrushing. This can be explained by

the generally poor socio-economic status of the sample's parents. Also the lack of specialty centers in most Egyptian governorates; most children in our study were rural residents, they have to travel to receive medical care. A study held in Burkina Faso had shown that rural and underprivileged people had lower dental attitude and knowledge about prevention of oral diseases (Varenne *et al.*, 2006)⁽³⁸⁾.

The lack of dental insurance, the dental care cost and the communication barriers were recorded as the most common reasons for not receiving the dental care (Kenney *et al.*,2008, Christensen *et al.*,2010 and Sandeep *et al.*,2014)^(14,39,40).

The results of the HU-DBI questionnaire indicated poor oral health attitude and behavior. This is similar to the results obtained by **Abd El-Magied**, **2013**⁽²⁴⁾ in Egypt, and less than the results obtained in Japan by **Okada** *et al.*, **2002** and **Okada** *et al.*, **2008**^(41,42). This may be explained by culture variations, or vague understanding of the nature of some questions (**Abd El-Magied**, **2013**)⁽²⁴⁾.

A weak negative correlation was found between the parent's oral health attitude and oral hygiene behavior in relation to unmet treatment needs, OHI-S, and oral habits of the children. This agrees with the results of Arnrup et al., 2002, Okada et al., 2002, Okada et al., 2008, Adeniyi et al., 2009, Suresh et al., 2010 and Nagarajappa et al., 2013 (43,41,42,44,45,15), where they concluded that a more positive parental attitude is related to a lower incidence of caries in the child, better child oral hygiene and more dental treatment received by the child. However, other studies like that conducted by Poutanen et al., 2006 and Qiu et al., 2013 (46,47) concluded that the parents' behaviors and not the attitudes that were associated with children's oral health behavior.

There was a weak positive correlation between the diet knowledge of the parents and the unmet treatment needs of the patients. This can be explained by the fact that the knowledge about cariogenicity of carbohydrates does not necessarily indicate that the patient is not consuming them (Mani et al.,2010 and Shakya et al.,2013)^(48,49).

The correlation between the unmet treatment needs and dental occlusion of the patients, with the total score of the HU-DBI, was different than that obtained upon correlating them with the parents' oral health attitude. This can be explained by the fact that the items used to evaluate the parents' oral health attitude were more collective in nature, separating the oral health attitude from the oral hygiene behavior (Abd El-Magied, 2013)⁽²⁴⁾.

On searching for studies conducted on the HU-DBI questionnaire, it was found that most studies used it on dental and medical students, rather than on parents correlating them to their children's oral health status. That led to difficulties in comparing our results to many studies.

Conclusions:

- 1. Hearing impaired children have high prevalence of dental caries.
- 2. Preventive and restorative treatment needs are unmet in these children.
- 3. Malocclusion and/ or oral habits are reported in children with hearing loss.
- 4. The frequency of hearing aid use is matching with the history of dental visits and the frequency of toothbrushing.
- 5. The parents of children with hearing loss had poor oral health attitude and knowledge.
- 6. The parents of the children with hearing loss have oral health attitude and oral hygiene behavior that are negatively correlated to unmet treatment needs, OHI-S and oral habits of their children.
- 7. The parents of the children with hearing loss have diet knowledge; however alone it is not enough, the implementation of this knowledge is equally important.

Recommendations:

- 1. Epidemiological surveys on larger number of children with hearing loss, followed by the implementation and evaluation of a long-range public dental health care plan for children with hearing loss is highly recommended.
- 2. Oral health care for children with hearing loss should be approached jointly with general health care in order to achieve a more holistic view of the individual's physiological and psychological well-being
- 3. In order to prevent inequalities in dental care and orofacial health in children with hearing loss, it is important to:
- a. Identify and give priorities to children with hearing loss.
- b. Allocate resources in terms of finances and dental care personnal to these patients.
- c. Access to general practitioners, pediatric dentists and orthodontists should be improved, and referral mechanisms established whereby high risk can obtain priority treatment.
- 4. Dental health education programs for both children with hearing loss and their parents should be conducted to improve their oral health knowledge and practices.

References:

 World Health Organization (WHO). (2009) Newborn and Infant Hearing Screening. Current

- Issues and Guiding Principles for Action. Geneva.
- Chadha N K, Chadha R and James A L. (2009) Symposium: Special Needs. Why are Children Deaf? Pediatrics and Child Health; 19 (10): 441-
- 3. Abdel-Hamid O, Khatib O M N and Aly A. (2007) Prevalence and Patterns of Hearing Impairment in Egypt: A National Household Survey. East Mediterranean Health Journal; 13 (5): 1170-1180.
- 4. Hamid O, Shoukry T and Shehata W. (2010) Prevalence and Pattern of Hearing Loss in Children in House-held National Survey in Egypt. Egyptian Journal of Ear, Nose, Throat and Allied Sciences; 11: 12-16.
- 5. Cunningham M and Cox E O. (2003) Hearing Assessment in Infants and Children: Recommendations beyond Neonatal Screening. Pediatrics; 111: 436-441.
- Joint Committee on Infant Hearing (JCIH). (2007)Year 2007 Position Statement: Principles and Guidelines for Early Hearing Detection and Intervention Programs. Pediatrics; 120: 898-921
- 7. Iwasaki S, Nishio S and Moteki H. (2012) Language Development in Japanese Children who Receive Cochlear Implant and/ or Hearing Aid. International Journal of Pediatric Otorhinolaryngology; 76: 433-438.
- 8. Al-Rowaily M A, AlFayez A I and AlJomiey M S. (2012). Hearing Impairments among Saudi Preschool Children. International Journal of Pediatric Otolaryngology; 76: 1674-1677.
- 9. Cupples L, Ching T Y C, and Seeto M. (2013).Predictors of Early Reading Skill in 5-year-old Children with Hearing Loss who Use Spoken Language. Reading Research Quarterly; 49 (1): 85-104.
- Reichmuth K, Embacher A J and Matulat P. (2013).Responsive Parenting Intervention after Identification of Hearing Loss by Universal Newborn Hearing Screening: The Concept of the Muensten Parental Programme. International Journal of Pediatric Otorhinolaryngology; 77: 2030-2039.
- 11. Norwood K W Jr and Slayton R L. (2013). Oral Health Care for Children with Developmental Disabilities. Pediatrics; 131 (3): 614-620.
- 12. Lewis C, Robertson A S and Phelps S. (2005).Unmet Dental Care Needs among Children with Special Health Care Needs: Implications for the Dental Home. Pediatrics; 116 (3): e426-431.
- 13. Kumar S, Sharma J, and KulKarni S. (2009).Determinants for Oral Hygiene and

- Periodontal Status among Mentally Disabled Children and Adolescents. Journal of Indian Society of Pedodontics and Preventive Dentistry; 27: 151-157.
- 14. Kenney M K, Kogan M D and Crall JJ. (2008).Parental Perceptions of Dental/ Oral Health among Children with and without Special Health Care Needs. Ambulatory Pediatrics; 8 (5): 312-320.
- Nagarajappa R, Kakatkar G and Sharda A J. (2013).Infant Oral Health: Knowledge, Attitude and Practices of Parents in Udaipur, India. Dental Research Journal (Isfahan); 10 (5): 659-665
- Rohini D, Ritu J and Neha A. (2013). Effects of Socio-Demographic Factors on the Oral Health Knowledge, Attitude and Practices of Parents of Preschoolers. Journal of Orofacial and Health Sciences; 4 (1): 4-14.
- Greubel A. (1944). A Measurement of Dental Caries Prevalence and Treatment Services for Deciduous Teeth. Journal of Dental Research;
 163-168. Cited in: WHO (1987): Oral Health Surveys: Basic Methods 3rd Edition, World Health Organization, Geneva, 86-117.
- 18. Klein H, Palmer C and Knutson J. (1938) Studies on Dental Caries: Dental Status and Dental Needs of Elementary School Children. Public Health Rep; 53: 751-765. Cited in: WHO (1987): Oral Health Surveys: Basic Methods, 3rd Edition, World Health Organization, Geneva.
- 19. Yarat A, Akyüz S and Tunalý T. (2007) Salivary tissue Factor Activity and Dental Caries in 4-12 Years Old Children. Oral Health and Dental Management in the Black Sea Countries; 6 (2): 44-50.
- Abanto J, Carvalho T S and Bönecker M. (2012).Parental Reports of the Oral Health-Related Quality of Life of Children with Cerebral Palsy. BioMed Central Oral Health; 12: 15-22.
- Jong A. (1981).Dental Public Health and Community Dentistry, p.79, St Louis: CV Mosby Company, USA. Cited from: Wyk Philippus J van and Wyk Candice van (2004), Oral Health in South Africa, International Dental Journal; 54: 373-377.
- Greene JC and Vermillion JR. (1964). The Simplified Oral Hygiene Index. Journal of American Dental Association; 68: 7-13.
- Kawamura M, Sasahara H and Kawabata K. (1993).Relationship between CPITN and Oral Health Behaviour in Japanese Adults. Australian Dental Journal; 38 (5): 381-388.
- 24. Abd El-Magied A M I. (2013).Oral Health Knowledge, Attitudes and Practices of the

- Egyptian Parents and their Effects on their Children's Oral Health in Cairo. Master Thesis in Pediatric Dentistry, Faculty of Oral and Dental Medicine, Cairo University.
- Kamatchy KR, Joseph J and Krishnan CG. (2003).Dental Caries Prevalence and Experience among the Group of Institutionalized Hearing Impaired Individuals in Pondicherry—A Descriptive Study. Indian Journal of Dental Research; 14 (1): 29-32.
- Suma G, Usha M and Akshatha BS. (2011).
 Dentition Status and Oral Health Practice among Hearing and Speech-Impaired Children:
 A Cross-Sectional Study. International Journal of Clinical Pediatric Dentistry; 4 (2): 105-108.
- 27. El Deeb A M R.(2011). Assessment of Oral Health Status and the Effect of Implementing a Dental Health Education Program in a Group of Deaf Children. Master Thesis in Pediatric Dentistry, Faculty of Oral and Dental Medicine, Cairo University.
- 28. Ajami B A, Shabzendedar M, Rezay Y A, *et al.* (2007).Dental Treatment Needs of Children with Disabilities. Journal of Dental Research, Dental Clinics. Dental Prospects: 1 (2): 93-98.
- 29. Reddy V K, Chaurasia K and Bhambal A. (2013).A Comparison of Oral Hygiene Status and Dental Caries Experience among Institutionalized Visually Impaired and Hearing Impaired Children of Age between 7 and 17 Years in Central India. Journal of Indian Society of Pedodontics and Preventive Dentistry; 31 (3): 141-145.
- 30. Al-Qahtani Z and Wyne A H. (2004). Caries Experience and Oral Hygiene Status of Blind, Deaf and Mentally Retarded Female Children in Riyadh, Saudi Arabia. Odonto-Stomatologie Tropicale; 105: 37-40.
- 31. Avasthi K, Bansal K and Mittal M. (2011). Oral Health Status of Sensory Impaired Children in Delhi and Gurgaon. International Journal of Dental Clinics; 3 (2): 21-23.
- 32. Shyama M, Al-Mutawa SA and Honkala E. (2001).Dental Caries Experience of Disabled Children and Young Adults in Kuwait. Community Dental Health; 18 (3): 181-186.
- 33. Jain M, Bharadwaj S P and Kaira L S. (2013).Oral Health Status and Treatment Need Among Institutionalized Hearing-Impaired and Blind Children and Young Adults in Udaipur, India. A Comparative Study. Oral Health and Dental Management; 12 (1): 41-49.
- 34. Reisine S T and Psoter W. (2001). Socioeconomic Status and Selected Behavioral Determinants as Risk Factors for Dental Caries.

- Journal of Dental Education; 65 (10): 1009-1016.
- 35. Rao D, Amitha H and Munshi A K. (2005).Oral Hygiene Status of Disabled Children and Adolescents Attending Special Schools of South Canara, India. Hong Kong Dental Journal; 2: 107-113.
- Jain M, Mathur A and Kumar S. (2008). Dentition Status and Treatment Needs among Children with Impaired Hearing Attending a Special School for the Deaf and Mute in Udaipur, India. Journal of Oral Science; 50 (2), 161-165.
- 37. Oredugba F A and AkindayomiYinka. (2008) Oral Health Status and Treatment Needs of Children and Young Adults Attending a Day Centre for Individuals with Special Health Care Needs. BioMed Central Oral Health; 8: 30-42.
- 38. Varenne B, Petersen P E and Outtara S. (2006).Oral Health Behavior of Children and Adults in Urban and Rural Areas of Burkina Faso, Africa. International Dental Journal; 56: 61-70.
- Christensen L B, Twetman S and Sundby A. (2010).Oral Health in Children and Adolescents with Different Socio-Cultural and Socio-Economic Backgrounds. Acta Odontologica Scandinavica; 68 (1): 34-42.
- Sandeep V, Vinay C and Madhuri V. (2014).Impact of Visual Instruction on Oral Hygiene Status of Children with Hearing Impairment. Journal of Indian Society of Pedodontics and Preventive Dentistry; 32 (1): 39-43
- 41. Okada M, Kawamura M and Ishidori H. (2002).Influence of Parents' Oral Health Behavior on Oral Health Status of their School Children: An Exploratory Study Employing a Causal Modelling Technique. International Journal of Paediatric Dentistry; 12 (2): 101-108.

- 42. Okada M, Kawamura M and Hayashi Y. (2008). Simultaneous Interrelationship between the Oral Health Behavior and Oral Health Status of Mothers and their Children. Journal of Oral Science; 50 (4): 447-452.
- 43. Arnrup K, Berggren U and Broberg AG. (2002). Attitudes to Dental Care among Parents of Uncooperative versus Cooperative Child Dental Patients. European Journal of Oral Science; 110: 75-82.
- 44. Adeniyi A, Ogunbodede O E and Jeboda O S. (2009). Do Maternal Factors Influence the Dental Health Status of Nigerian Pre-School Children?. International Journal of Pediatric Dentistry; 19 (6): 448-454.
- 45. Suresh B S, Ravishankar T L and Chaitra T R. (2010).Mother's Knowledge about Pre-School Child's Oral Health. Journal of the Indian Society of Pedodontics and Preventive Dentistry; 28 (4): 282-287.
- 46. Poutanen R, Lahti S and Tolvanen M. (2006).Parental Influence on Children's Oral Health-Related Behavior. Acta Odontologica Scandinavica; 64 (5): 286-292.
- 47. Qiu R M, Wong M CM and Lo E CM. (2013).Relationship between Children's Oral Health-Related Behaviors and their Caregiver's Sense of Coherence. BioMed Central Public Health; 13: 239-245.
- 48. Mani SA, Aziz AA and John J. (2010).Knowledge, Attitude and Practice of Oral Health Promoting Factors among Caretakers of Children Attending Day-Care Centers in KubangKerian, Malaysia: A Preliminary Study. Journal of the Indian Society of Pedodontics and Preventive Dentistry; 28 (2): 78-83.
- 49. Shakya A, Rao A and Shenoy R. (2013). Oral Health Related Knowledge and Attitude of Anganwadi Workers of Mangalore City, India. Journal of Chitwan Medical College; 3 (6): 6-8.

4/5/2015