#### Using Drawings to Facilitate Communication of Non Arabic and Non English Speaking Patients in Al Madinah Health Care Sector

Thuraya Abduljalil Alabsi<sup>1</sup> and Inass Muhammad Taha<sup>2</sup>

<sup>1</sup>Curriculum and Instruction Department, Education Collage, Taibah University, Madinah, Saudi Arabia 
<sup>2</sup>Internal Medicine Department, College of Medicine, Taibah University, Madinah, Saudi Arabia 
t alebsi@hotmail.com

Abstract: Health care personnel are facing difficulty in communicating with non-Arabic and non-English (NANE) speaking patients, especially during the Hajj and Umrah seasons. This is apparent in all areas of health care, including the outpatient clinics, emergency rooms and hospital wards. The main goal of communication is to get the right information through to ensure understanding of the patient's background, and in the delivery of medications, patient care, health education and other areas of health management. Communication between health care personnel and patients is, therefore, considered as a crucial element for patient safety and quality health care. This research focuses on bridging the communication needs between patients and health care givers at three hospitals in the city of Madinah, through the use of a health communication booklet containing illustrative drawings. The research employed a cross sectional descriptive method. Data were collected through two sets of interviews based on Likert scale questionnaires, directed to doctors, nurses and patients in the three selected hospitals. The first questionnaire was an exploratory investigation of communication needs which was used to inform the design of an illustrative booklet as a communication aid. The second questionnaire considered evaluations of the usefulness of the booklet in facilitating communication. It is expected that the results of this research will facilitate communication between patients and health professionals, and thereby improve patients' health care, especially during the Hajj and Umrahseasons, in Madinah, and perhaps in Saudi Arabia.

[Thuraya Abduljalil Alabsi and Inass Muhammad Taha. Using Drawings to Facilitate Communication of Non Arabic and Non English Speaking Patients in Al Madinah Health Care Sector. *J Am Sci* 2014;10(6):174-190]. (ISSN: 1545-1003). http://www.americanscience.org. 22

**Keywords:** Communications with patients; health illustrations; drawings for communication; health language barrier; use of drawings to communicate with patients.

#### Introduction

In all health care facilities, from outpatient clinics, accident and emergency departments, medical or surgical wards, through to intensive care areas, health care staff need, to communicate with their patients. Among the main objectives are obtained and conveying information such as medication orders, treatment regimes and understanding of health education. Communication is crucial in the two way interaction and interchange of thoughts and information from staff to patients and vice versa. As such, communication forms a critical element of patient safety and quality care (Schyve 2007). The Joint Commission (Joint Comm. Perspectives 2008) also states it to be the responsibility of the health organizations to take action to address and meet the patient's right and need for effective communication.

#### **Problem Statement**

Health care organizations must ensure effective, patient-centered communication with patients from diverse populations. Currently health care organizations are encountering NANE visitors and elderly patients with language barriers, which increases the complexity of communication in the hospitals. For Saudi Arabia, the problem is

intensified during the pilgrimage seasons, when the kingdom is host to an influx of visitors from all over the world.

Unclear communication can cause the whole health care encounter to fall apart (Robinson *et al* 2006). If inappropriately addressed, it can result in increased risk of errors in health care and inefficient utilization of health care resources. It is essential for patient safety that steps are taken to promote effective communication. To appropriately evaluate, diagnose, and treat NANE individuals and elderly, appropriate communication methods need to be developed and empirically examined.

# The Research Aim and Objectives

The general aim of the current research is to achieve safe and high quality health care by meeting specific health communication needs of the NANE speaking elderly.

Specific objectives can be stated as follows:

- 1- Determine the communication needs of the elderly NANE speaking patients requiring health care.
- 2- Develop communication material in the form of a booklet of illustrative drawings to address the communication needs of the

- elderly NANE speaking patients requiring health care.
- 3- Evaluate the effectiveness of the material in reaching the targeted group.
- 4- Develop and distribute communication material to all hospitals in the Madinah region and in the Kingdom of Saudi Arabia

#### The Significance of the Research

This study has the breakthrough potential of improving patients' health care especially during the Hajj and Umrah seasons in the Madinah region and perhaps in the Kingdom of Saudi Arabia.

# Literature Review Research Background Madinah, the Holy City

Madinah, being the second holy city of the Islamic world, is visited by pilgrims from all over the world as it has sanctity in the hearts of Muslims. It is the location of Dar al-Hijra, the place of revelation and the resting place of the Messenger of Allah [Peace be Upon Him (P)] and the holy mosque. It also housed the first Islamic society and out of the Islamic armies, Madinah emerged as the first capital of Islam. The multiple virtues of Madinah include the many "hadiths" or sayings of the Prophet (Barry 1423, p.65).

#### Local Health Situation

Like any other growing cities in the world, the population of Madinah comprises a mix of age groups. More than 29.4% of the population arenon-Saudis, reflecting the impact of external migration in the growth of Madinah's population (Al Reewathy 1417).

A large number of health care staff in Saudi Arabia are non-Arab speaking but are generally able to converse in English, while most local patients speak Arabic. However, the influx during the hajj season comprises patients from all over the world, many of whom speak neither Arabic nor English. During the pilgrims' stay, some become ill, requiring hospitalization, especially the old and infirm. As a result, within the health care facilities, there are diverse populations of non-Arabic and non-English speaking patients with non-Arab speaking staff. With such a population mix, language barriers in patient communication are a significant problem.

Communication breakdown could cause miscommunication, increased risk of medical errors and, in the worst case fatality (Early 2003). With this issue in mind it is imperative that a universally acceptable communication method be developed to ease multi language patient and staff understanding.

#### **Communication and What It Entails**

Communication is a complex process and is stated to go beyond the interchange of thoughts and information, as it involves speaking and listening,

watching nonverbal cues to what is being communicated and interpretation within the culture of each party (Guion 2008). The outcome could be either understanding and acceptance or the non-understanding and rejection of the ideas being communicated. Given the multiple cultures and languages of both patients and health staff, the communication problem could be compounded.

#### **Common Sensory Changes in the Elderly**

The complexity of the communication process can be further complicated by old age. The normal aging process commonly involves sensory loss, decline in memory and slower processing of information (Guion 2008, Medlineplus, Britannica). Unclear communication can cause misunderstanding of orders or health instruction, leading to multiple problems. The literature identifies that with older adults, decline in eyesight and hearing is common. By 40 years of age, vision begins to decline and by 70, poor vision is common. The loss of elasticity in the lens of the eye results in increased density and rigidity, a flattening of the convexity of the cornea causing presbyopia or "old eye", disabling the patients from reading small print (Guion 2008, Medlineplus). The vellowed lens of the aging eve makes distinguishing dark colors difficult. Dark brown, black and blue may appear to run together. Lens rigidity diminishes visual acuity, causing words to appear blurred (Guion 2008).Loss of elasticity in the iris, decrease in pupil size, and increased opacity in the lens combine to reduce the amount of light into the eye and increase the sensitivity to glare from sunlight and bright artificial light. Bright light from a source such as a bedside light, window, or light above a bedside sink with mirror, may further diminish patients' ability to see (Guion 2008, Medlineplus).

Hearing impairment, too, is a normal part of the aging process due to the thinning and fibrosis of the tympanic membrane (Medlineplus). Presbycusis, or age-related hearing loss, results in the inability to distinguish high-pitched frequencies caused by degenerative changes in the eighth cranial nerve, cochlea, auditory nerve pathways, and cilia. This results in the decreased ability to distinguish between consonants. Aging ears may not be able to distinguish between consonants composed of high frequency tones such as f, s, g, z, and t, and combined consonants chandsh (Guion 2008, Medlineplus). Elderly patients without cognitive deficits require directions to be given slowly and distinctly to facilitate recall.

#### Why Address Language Barriers in Hospitals?

Addressing the language barrier could be a means of improving quality and safe patient care. A study shows that communication barriers result in

misuse of services (Wiebe 1997). In other cases, the lack of effective communication results in inappropriate use of prescribed medications or the patient's inability to comply with follow-up instructions (Haug 1987). Language communication barriers have caused unnecessary intubations in trauma patients (Beisecker 1988), with a higher risk for serious medical events (Halter 1999, Ostuni & Mohl 1994). The American Health Lawyers Association states that, "Without a comprehensive strategy for assisting individuals with language inadequacy, the risks of missed diagnoses, delay of care, and concomitant malpractice exposure increase for hospitals and health care providers (Boswell et al2007).

Nonverbal communication could be another way of communication with the elderly NANE speaking adults. However, on its own, nonverbal communication has its drawbacks as some pertinent questions regarding patients' needs and requirement can not be addressed (Wiebe 1997).

# Comments on Literature Review Health Communication Research Using Pictures

Houts *et al* (2006) identified nineteen studies in health education that investigated the effects of adding pictures to written or spoken texts studies. Included in this review were primarily experimental-control group designs with random assignment to groups. Outcome measures were largely self-report, As a result, they have proposed hypotheses rather than conclusions from this review and they stated that more research is needed on all the topics discussed, especially on the conditions that maximize pictures' effects. The results of this review showed that pictures can, in most instances, provide significant benefits. These include markedly increased attention to and recall of health education information.

Another paper evaluating communication, swallowing and feeding in Intensive Care also recommended likewise (Batty 2009). Pictures have been found to be very effective in enhancing communication. Their purpose to provide critical care nurses with an update on aspects of communication, swallowing and feeding in the ICU. The paper focused on each area in relation to the current evidence base and factors of "best practice". It was that simple generally agreed modes of communication, e.g. writing/gesture/pictures can be very effective.

Evelyn (2005) highlighted awareness about communication with various patients including strategies to assist in improving communicative effectiveness. This article reviewed several published strategies and one of the conclusions was that pictures tend to assist in patient comprehension and

communication, which directly impacts service delivery and quality of care.

Harmsenetal. (2008) examined the differences in the evaluation of the medical encounters between patients having different cultural backgrounds. 663 patients were interviewed from 38 general practices in Rotterdam (The Netherlands). The results showed that in general, patients seemed fairly satisfied. It is concluded that next to communication aspects, physician awareness about the patient's cultural views is very important during the consultation, especially when dealing with immigrant patients. It was recommended that medical students and doctors be trained and become aware of the relevance of patients' different cultural backgrounds. It was also recommended that facilities be offered to bridge the language barrier, by making use of interpreters or cultural mediators.

Comprehensive peer reviewed research studies in health education, psychology and education were reviewed to assess the effect of pictures on health communication (Moll 1986). The study involved use of educational booklets about osteoarthrosis. The sample was 404 patients with osteoarthrosis and 233 control subjects .Moll used psychometric and perception tests and tasks, questionnaire scoring procedures and Computometrics. The main findings were that the pictures in booklets enhance communication overall. This indicates that pictures can play an important role in improving patients' comprehension. Moll claimed all patients can benefit, especially those with a low literacy level. The suggested implications for practice included: 1. Usethe simplest drawing or pictures possible. 2. Minimize distracting details in pictures. 3. Include people from the intended audience to design the pictures. 4. Have health professionals plan the pictures, not artists. 5. Evaluate the effects of pictures to include systematic evaluation of their effects in clinical settings.

Based on the lessons learned from the studies reviewed above, this study investigates the effect of using pictures as a facilitating tool, to improve communication between patients and health care staff from different lingual and cultural backgrounds. Following an exploratory phase intended to identify communication needs, a set of simple illustrative drawings was designed. In the second phase of the study the effects of using the pictures were systematically evaluated in hospital settings.

#### Research Design

The present study investigated the potential to improve communication in health care, especially where patients cannot comprehend or relay lingual information, using pictures as a strategy to facilitate the communication and measuring their effectiveness.

A cross sectional descriptive research method was employed. The study was conducted in two phases: the exploratory study and the main study. To determine the communication needs of the elderly NANE proficient patients requiring health care, in phase 1 (exploratory) doctors and nurses in the Madinah region were interviewed using a Likert scale questionnaire (see Appendix 1). The questionnaire

proposed important areas of health care which should be represented as communication drawings.

In phase 2, following booklet production, interviews data, were used to obtain health care professionals' evaluation of thecommunication material consisting of drawings in relation to the following topics:

Table 1 Topics of communication needs used in the drawings

Doctors	Health Complaints	Past Medical History	Drugs patients on	Past Surgical History	Animal/bird rising	Allergies		
Nurse	Activities of Daily living (day-to-day care)	Personal hygiene	Medication	Mobility	Oxygenation	Nutritional requirements		
	Elimination	Wound care	Vital signs	Specimen Taking	ng and Investigations			

The current study deals with patients from all over the world coming to Madinah to perform Hajj or Umrah. As recommended by the studies reviewed above; doctors should address the different cultural backgrounds of such patients in addition to find an effective way of communication in case of lingual barriers. The present study entailed production of a booklet to address the lingual barrier, which could be used later in the future to measure health care satisfaction among patients with different cultural and asthenic backgrounds. The aim was to develop health communication drawings in relation to the determined communication needs in B5 booklet form to assist in NANE patient communication.

# The ExploratoryStudy

The sampling populations were the medical doctors and the nursing staff in Uhud, Madinah Maternity and Children and King Fahd Hospitals.

A quantitative questionnaire (questionnaire 1-see Appendix 1) was distributed to doctors and nurses to determine communication needs. Questionnaires were distributed to 114 nurses and 43 doctors in the three hospitals. Table 2provides a description of the sample who participated in the exploratorystudy.

Atotal of twenty four(55.8%) doctors of the sample were consultants and 19 (44.1%) were specialist. 46 (40.7%) nurses had obtained a diplomain nursing, 38 (33.6%) were graduate nurses and the rest were specialists, consultants and certificate holder nurses. 37.2 % were trained in Philippines and 21% in Saudi Arabia, while the rest trained in Indonesia, India, Iraq, Sudan and Pakistan.

Table 2 The Sample of the exploratorystudy.

	1			-		
Hospitals	Doct	Doctors		Nurses		
Поѕрнаіѕ	Female	Male	Female	Male	Total	
King Fahad Hospital	4	12	22	14	52	
Madinah Maternity and Children	10	12	65	3	90	
Uhud Hospital	2	3	8	2	15	
Total	43		114	157		

According to experience, 60% had more than 15 years working in health care. 30% had been working more than 10 years and the rest of the sample had worked for less than 5 years.

The questionnaire asked respondents to express their level of agreement or disagreement on a list of items (e.g. symptoms and procedures) proposed for inclusion in the planned communication aid, and to suggest others if necessary.

The outcomes of the exploratory study were used to guide development of the communication material. Most responses showed agreement on the list of communicative needs; 95% of the sample noted these needs as very important and important. Some doctors and nurses also suggested additional communication needs as presented in the following tables:

Table 3Communication needs added by medical staff

Starr				
Doctors	Bleeding	Abdominal	Blooded cough	
		pain		
	Back pain	Chest pain	Loss	of
			consciousness	
Nurses	Shaving hair	Cutting nails	Wash face	
	Wash hands	Suppositories		

All the previous recommendations and suggestions were taken into account in the drawings and addedto the questionnaire in the main study.

#### **Healthcare Interpreter Services**

The researcher visited Sydney, Australia, to find out about the medical care services provided tonon-English speaking patients. The aim was to collect more information to assist in the identification of communication needs and development of a communication aid.

The health care interpreter service provides interpreting services to Sydney West Area Health service facilities. The main aim of providing

interpreting services is to help patients from a culturally and linguistically diverse background to access health care by providing professional and confidential interpreting services. This service is free except for tourists or working people. It includes 120 languages. Interpretations can be done orally (face to face – phone interpreting) or in writing (translation – translate report – leaflet –instruction for medication). It could be done by video conferencing (long distance) for rural areas.

Translators may also attend home visits with doctors. They attend an orientation programme on how to deal with patients (staff orientation). It is not allowed for family and relatives to translate. The interpreters are well trained and must havea (NATTI) national authority translating license.

Health care interpreters are to be used in all health care situations where communication is essential, including:

Admission / initial assessment; Consent for operations, procedures, treatment and research; Identifying correct patient; Correct procedure and correct site; High -risk/life threatening; Counselling; Death of patient/client and bereavement counseling; Discharge procedures and referrals: Explanation of medication; Day surgery; Health education and promotion programe; Medical instructions; Medical histories, assessments and treatment plans; Mental health review tribunals and magistrate enquiries; Preoperative and post-operative instructions; Psychological assessment; Treatment or counseling for sexual assault, physical and emotional abuse; Speech therapy; and Procedures relating to organ/tissue donation.

The main aim of the visit was to collect more information to support the identification of communication needs and development of research materials.

### The Main Study

The feedback from the exploratory study and experiences gained from the visits to hospitals in Australia were taken into account.

#### Procedures before the study

The main study procedures involved the following stages:-

#### **Booklet preparation**

- 1. Looking for suitable pictures from various sources matching the communication needs.
- 2. Visiting hospitals to recognize medication facilities, tools, equipment, and other relevant items.
- Taking photos of medical facilities and needs for communication.
- 4. Recruiting an artist and showing the photos that were taken, to inform drawings to match the communication needs.

- 5. Arranging meetings to modify, add, and delete drawings, to enhance and develop the booklet.
- 6. Scanning the modified drawings and arranging them into groups.
- 7. Using computer software to develop and make the drawings clear.

#### **Getting permission**

The first step in conducting any study is obtaining permission. When the drawings and the questionnaire were ready for use, the researchers worked to get permission to apply the questionnaire and test the validity of the drawings. Unfortunately, the researchers found difficulty in getting permission to enter the hospitals. It took about two weeks of procedures before permission was eventually granted.

# Applying the questionnaire

The main hospitals in Al-Madinah Al-Munawwarah, are Ohud Hospital, King Fahad Hospital, and Madinah Maternity and Children's Hospital. In view of the research purposes, Madinah Maternity and Children's Hospital was substituted with Alansar hospital and participants from the Islamic university, where foreign patients are found. Although permission for the research was granted, it was difficult for doctors and nurses to participate in viewing the drawings and filling in the questionnaire because they were busy in their duty and participation would take approximately 15 minutes. Most of them liked the aim of the research and confirmed their need for the booklet, so we decided to let them participate in their regular meeting after explaining the aims of the study. It was a good way to meet all of them and listen to their suggestions and recommendations, to enhance the drawings

#### **Instruments**

The instruments used were as follows:

- 1. A booklet of illustrative drawings designed in accordance with the outcomes of a **questionnaire 1** of the exploratory study.
- 2. A **questionnaire 2,** designed to collect data from patients, doctors and nurses, regarding their assessment of the value of the drawings in helping to communicate health needs.

To ensure a high return rate, the interview data collection method was used. Statistical analysis was carried out using descriptive frequencies, bivariate and multivariate analysis, using the SPSS.

#### The sample

The sampling populations were the patients, medical doctors and nursing staff in Uhud, Alansar, Islamic University and King Fahd Hospitals.

A universal sampling technique was used.

To evaluate the effectiveness of using a communication drawings booklet, a quantitative questionnaire was distributed to **70 doctors** and **nurses** and **45 patients**, who were also shown the

drawings in order to evaluate them. Figures1 and 2show the description of the health professionals, their sex, qualifications, places of training, and years of experience.

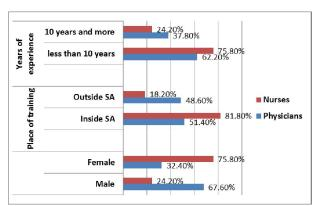


Figure 1. General description of the participating doctors and nurses

The findings revealed that most of the participating medical staff had less than 10 years of experience while the remainder of the sample had more than 10 years of experience. Almost half of the doctors trained outside the country while the other half received their training locally. Regarding gender, there were more female nurses than male nurses. In contrast, female doctors were fewer in number than male doctors. This situation is probably a reflection of cultural norms. Figure 2 indicates the distribution of the health professionals sample by qualification.

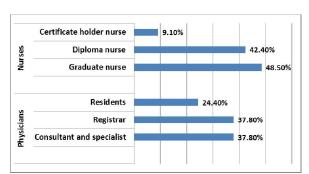


Figure 2 Professional qualifications of physicians and nurses

Forty nine percent of the nurses had received specialist nursing training and had met certain prescribed standards of education and clinical competence. 42% of nurses had undertaken the basic educational programme that is designed to prepare nurses for entry into practice, usually in 2 years. 9% of nurses hold a valid certificate of authority issued by the board to practise as a certified nurse.

Almost half of the doctors were registrars, consultants and specialists, while nearly a quarter of the doctors were residents.

Regarding the patient sample, it was difficult to find patients who could not speak Arabic and English, to participate in the study, and if some were found, as in Alansar hospital, they were elderly people and it was difficult to explain to them the purpose of the research . To solve these problems and find different nationalities, most of the sample was drawn from the Islamic University. "Currently more than 3,000 students are enrolled, about 450 of whom are foreign students drawn from more than 70 countries" (The Islamic University of Madinah, 2000). Figure 3 provides a profile of the patient group in the current study.

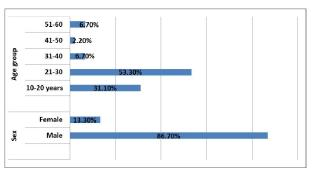


Figure 3: Distribution of the participating patients by sex and age group

As shown in the figure, more than half of the participants were males, aged between 18-31 years old. These were students at Islamic University, which explains the gender imbalance in the samples; because only males are eligible to enter the university. More details of nationalities and the mother tongues of the patients are provided in the following chart.

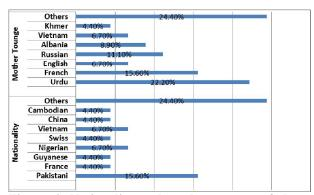


Figure 4. Nationality and mother tongue of the studied patients

#### 3. Results

Mean scores for the items are tabulated in Appendix 2. The results obtained from the sample showed high means for all communication needs in general, between3- 4.69out of 5.,indicating that respondents agreed in perceiving these items as important communication needs, Examples of lowest and highest measure indicated in the following table:

Table 4. Items with the lowest and highest mean scores

Examples of the lowest item means									
communication needs	N	Minimum	Maximum	Mean	Std. Deviation				
hoarseness of voice	115	0*	5	2.95	1.49762				
Pain-Sites	115	1	5	3.26	1.33828				
Examples of the	highes	t item means							
X ray	115	0	5	4.68	1.08				
Finger prick	115	0	5	4.61	1.08				
*0 missing answe	r								

In this table, N. indicates the total sample size, including medical staff (doctors & nurses) and patients. There were 115 in total. The lowest mean was for **hoarseness of voice** (2.95).

Moreover, Table 5 indicates frequencies of sample responses for that item. It is clear thatmore than half of the sample saw the drawing of **hoarseness of voice**as important;23 (20%) saw it as very important and 26 (22.6%) saw it as important, while 27 (23.5%) of the sample saw it Not important at all and 21 (18.3%) saw it as Not very important.

Table 5. Sample responses toward <u>hoarseness of voice</u>

hoarseness of voice	Frequency	Valid Percent
Missing answer	1	.9
Not important at all	27	23.5
Not very important	21	18.3
Partially important	17	14.8
Important	26	22.6
Very important	23	20.0
Total	115	100.0

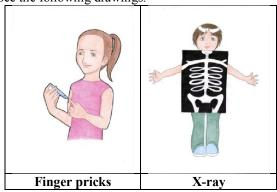
Another drawing with a low mean value was **pain** site (3.26). When the frequencies were examined, the results were as shown in the following table

Table 6. Sample responses toward Pain-Sites

Tuesto el sumpre responses contara rum sices								
Pain-Sites	Frequency	Valid Percent						
Not important at all	18	15.7						
Not very important	13	11.3						
Partially important	29	25.2						
Important	31	27.0						
Very important	24	20.9						
Total	115	100.0						

It is clear from Table 6 that three quarters of the sample saw the current drawing Pain-Sites as important. 24 (21%) saw it as very important and 31 (27.6%) saw it as important, while only 18 (15.7%) of the sample saw it as Not important at all and 13 (11.3%) saw it as Not very important.

On the other hand, some items had high means, for example specimen taking and investigations e.g.x-ray (4.68) and finger pricks (4.61),reflecting strong positive feelings towards the relevance of the drawing to the respondents' communication needs. See the following drawings.



In fact, all the statistical analyses of responses to the questionnaire indicated that all the sample, the medical staff (doctors & nurses) and patients had in general positive attitudes towards the communication drawings. This report focuses on examples of particular items, hoarseness of voice, pain site, finger pricks, and x-ray, but similar points apply to the other drawings (for the remaining items, (see Appendix2).

#### Discussion

In the previous section, the findings of the present study were presented from a statistical perspective. This paragraph provides a brief summary, interpretation and discussion of the findings, recommendations, and suggestions for further studies.

The aim of the study was to bridge language barriers between non English and Arabic speakers which impacted the complexity of communication in the hospitals and thereby posed a risk to safe and quality health care. The aim was to meet specific health communication needs of the NANE speaking elderly. The objectives were to:

- 1- Determine the communication needs of elderly NANE proficient patients requiring health care.
- 2- Develop communication material to address the communication needs of elderly NANE speaking patients requiring health care.

- 3- Evaluate the effectiveness of the material in reaching the targeted group and make any necessary modification.
- 4- Develop and distribute communication material to all hospitals in the Madinah region and in the Kingdom of Saudi Arabia

In addition, recommendations are made for developing the communication material and suggestions for further research are presented at the end of the discussion.

To achieve the main aim of the present study, two questionnaires were applied, before and after the design of communication drawings and the effectiveness of the drawings were assessed on a Likert scale. The instrument was piloted before the main study, to ensure reliability and validity. Results show high mean and significance of participants' responses. In the following paragraph the objectives of the study will be discussed.

# Determine the communication needs of the elderly NANE proficient patients requiring health care.

The main aim of conducting the exploratory study was to determine the communication needs of the elderly NANE proficient patients requiring health care. The result indicated that 95% of the participants showed agreement with the provided list of communicative needs. Some doctors added more communication needs, such as abdominal pain. blooded, cough, back pain, chest pain, and loss of consciousness. . Some nurses also added more communication needs, such as, shaving hair, cutting washing face, washing hands, suppositories. Elderly patients need to have a wide range of materials to lookat according to their needs and expectations. According to the staff experience, all the previous suggestions obtained in the exploratory study were taken into account in the drawings. Moreover, the researcher visited Sydney, Australia, to find out about the medical care services presented to patients who are non-English speaking

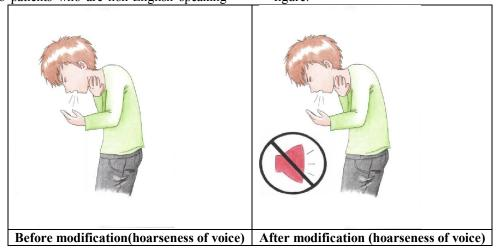
patients. This suggested the need to add another booklet for drugs.

# Develop communication material to address communication needs of the elderly NANE speaking patients requiring health care.

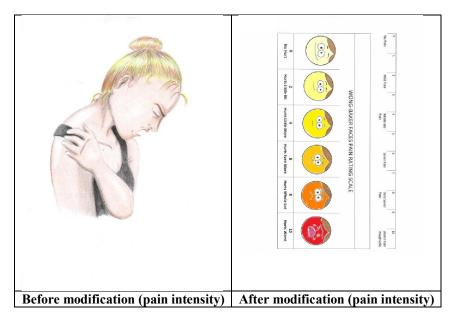
After the communication needs were determined, it was necessary to look for suitable pictures from various sources matching the communication needs. This required access to the Internet, visiting hospitals to recognize medications, facilities, tools, and equipments, and to take photos of medical facilities and needs for communications. Then an artist was recruited and shown the photos, in order to draw similar images matching the communication needs. According to Moll's finding (1986)"perception of pictorial style depends on its vehicle of presentation, cartoons being most effective in booklets. photographs overall". Meetings were held to modify, add, and delete drawings in order to enhance and develop the drawings. Finally, the drawings were scanned, and arranged into groups with letters and numbers. Moreover, according to the doctors' suggestions, another booklet for drugs was developed and classified according the name of the disease by taking photos of the medicine. This was presented as an appendix inside the booklet.

# Evaluate effectiveness of material in reaching targeted group with necessary material modification.

The majority of the sample showed high mean scores for all communication needs, in general between3 - 4.69 out of 5. These are considered highly significant results. Examples of the lowest and the highest mean were explained in the findings. However, some of the sample indicated that the drawing did not show the meaning and they suggested modification. For example, for "hoarseness of voice" they suggested adding a mute symbol to the drawing to make it clear, as shown in the following figure:



During applying the questionnaire in the hospitals, the nurses indicated that they already used the Wong baker pain scale for pain assessment and suggested substituting it for the current drawing. Based on this idea, a pain intensity scale was drawn and added, as indicated in the following figure.



recommendations were taken consideration in enhancing and developing the drawings to improve effectiveness for doctors, nurses and patients. Results obtained from the analysis are for final enhancement of the communication drawings booklet. It seems that the medical staff had difficulty in communicating with non-Arabic and English speakers, especially during Haji and Umrah seasons and this has become a major concern as indicted by Klein (2005) "communication effectively with patients is a primary concern, in healthcare today". However, using interesting drawing materials will facilitate communication as Batty (2009) mentions "Simple modes of communication, e.g. writing/gesture/pictures can be very effective".

Concerning the last part of the questionnaire, which invited the respondents' comments about the drawings, they expressed strongly positive responses to the drawings. They found the cartoon drawings enjoyable and a useful way to help patients to improve and enhance their comprehension and communication. Their only criticism was that the female characters in the drawings should be wearing a hijab scarf on the head, in accordance with the Islamic culture. This was implemented on the cover of the booklet.

### Develop and distribute communication material to all hospitals in the Madinah region and in the Kingdom of Saudi Arabia

Publication, distribution of material and dissemination

A very favourable response was received from all samples in the main study, both to the idea of using drawings to aid patient –self communication, and to the drawings themselves. The next step, therefore, is to distribute the booklet more widely, for use in actual clinical consultation. The first priority for distribution is Madinah and Makkah, since these cities receive a huge influx of pilgrims from all over the globe. Consideration should, however, also be given to communication needs in the Kingdom more generally, particularly in view of the large numbers of non-Arabic speaking health care professionals. It is proposed, therefore, initially to print 10,000 copies of the booklet. These will be distributed to hospitals in the Madinah region and around the Kingdom.

#### **Recommendations for Further Study**

Building on the foundation of the current research, two main areas of further study are suggested.

- 1- Since the present study evaluated the communication materials only through the opinions of health care professionals and patients, it would be describable to conduct a follow up study following a period of use of the booklet in actual clinical settings. Such a study of could survey staff and patients as to the usefulness of the booklet in practice and its cultural acceptability, as well as identifying any additional communication needs that may become apparent.
- 2- The present study focused on the needs of NATE elderly patients. Communication

difficulties are, however, not necessarily confined to these groups. Further research, therefore, might build on the work begun in this study by investigating the communication needs of other groups, with the aim of producing either segment-specific booklets or new sections to be added to the current booklet. Such a study might, for example, investigate communication needs related to maternity, obstetric and child health.

#### References

- 1- Al-Rwaithy, M. (1997) Personal Aspects of the Geography of the City of Madinah, Chamber of Commerce, Madinah.
- 2- Barry, A. (2003) *Values of the Best Countries*, Dar Al-Iman, Madinah.
- 3- Batty., S. (2009). Communication, swallowing and feeding in the Intensive Care Patient. *Nursing in Critical Care* Vol 14. No 4 p 175-179.
- 4- Beisecker, A.E. (1988). Aging and the desire for information and input in medical decisions: patient consumerism in medical encounters. *Gerontologist*. 28:330-335.
- 5- Boswell, J., Miller, K., Joiner, J. (2007). Words will never hurt me: the risks in treating a linguistically diverse population. *Health Lawyer News.* 11(10):10-5.
- 6- David C. Dugdale, Health screening men age 65 and older, (2013), http://www.nih.gov./medlineplus/agency/enc ycylopedia\_A-Aghtm.
- 7- Davies, P. (2008) The Great NHS Communication Breakdown, PJM, Vol. 337 p176.
- 8- Early, P.J. (2003) "Language Barriers Lead to Medical Mistakes." <a href="http://healthlink.mcw.edu/article/103100227">http://healthlink.mcw.edu/article/103100227</a> 6.html.
- 9- Evelyn, R. (2005) Effective communication with Patients, *The Pennsylvania Nurse* p 14-15.
- 10- Guion L (2008). Strategies for Communicating to the elderly. *Geriatric Patient Care*. http://www.aarc.org.
- 11- Halter, J.B. (1999). The challenge of communicating health information to elderly patients: a view from geriatric medicine. In: Park DC, Morrell RW, Shifren K, (eds.) Processing of Medical Information in Aging Patients: Cognitive and Human Factors Perspectives. Mahwah, NJ: Lawrence Erlbaum Assoc.
- 12- Harmsen, J., Bernsen R., Bruijnzeels, M. and Meeuwesen, L. (2008) Patients'

- evaluation of quality of care in general practice: What are the cultural and linguistic barriers? *Patient Education and Counseling* 72 155–162.
- 13- Haug, M.R, Ory, M.G. (1987). Issues in elderly patient-provider interactions. *Res Aging*. Vol 9:3-44.
- 14- Houts. P, S., Doak.C,C., Doak L,G., Loscalzo, M,J. (2006). The role of pictures in improving health communication: a review of research on attention, comprehension, recall and adherence. *Patient Education & Counseling*. Vol.16 p 173-190.
- 15- Islamic University of Madinah, Shining Example of Islamic Education, (2000). http://www.saudiembassy.net/files/PDF/Publications/Magazine/2000-Winter/Madinah.htm
- 16- Joint Commission Perspectives (2008). *Joint Commission on Accreditation of Healthcare Organizations*. Vol. 28:2. http://www.jointcommission.org/NR/rdonlyres/ACAFA57F
- 17- Ling, R. (2008) Should We Be Concerned That the Elderly Don't Text? *The Information Society*, Vol.24, 334–341.
- 18- Moll., J.M.H. (1986). Patient communication in rheumatology; studies of visual and verbal perception using educational booklets and other graphic material. *Annals of Rheumatic Diseases* Vol. 45. p 198-209.
- 19- Ostuni, E., and Mohl, G.R.(1994). Communication with elderly patients. *Dent Econ.* 84(3):27-32.
- 20- Robinson, T, E., George, L., White, G, L., John, C., and Houchins, J, C. (2006). Improving Communication with Older Patients: Tips from the Literature. Family Practice Management. 13(8):73-78
- 21- Schyve, P.(2007). Language Differences as a Barrier to Quality and Safety in Health Care: Commission Perspective. *Journal of General Internal Medicine* 2:360-1.
- 22- Shock, N., Human Aging, (2013). http://www.britannica.com/EBchecked/topic /1354293/HumanAging
- 23- Wiebe, C., (1997) What did you say? Tips for Talking More Clearly to Elderly Patients. *ACP Observe* http://www.acpinternist.org/archives/1997/1 2/talktips.htm

Appendix 1. A questionnaireused to determine the communication needs of the patients requiring health care.

#### **Dear Doctors and Nurses**

You are cordially invited to participate in this research entitled Using Drawings to Facilitate Communication of Non Arabic and Non English Speaking Patients' in Al Madinah Health Care Sector. The study objective is to achieve quality health care by meeting the communication needs of the Non Arabic and Non English speaking elderly.

Ten to fifteen minutes of your time will be required to fill in the questionnaires. The questionnaire consists of three parts which are as follows:

Part I is regarding your personal information. Please note that no names are required.

Part II is for Doctors to determine the importance of the listed medical health care components and the rating responses according to your opinion.

Part III is for Nurses to determine the importance of the listed nursing care components and the rating responses according to your opinion.

Thank you in advance for your kind cooperation in completing this form. If you have further suggestions or recommendations, do not hesitate to forward it to your interviewer. Your views and opinions will be treated in confidence and will service the purpose of research ONLY.

#### Research Team

Questionnaires	for Dete	ermining (	Commur	nication	drawings
Part I·					

1-Not important at all

Kindly fill in the following information by ticking or filling in the appropriate box.

1.	Sex		
	□ Male	□ Female	
2.	Professional qualification		
	□ Consultant	□ Specialist	□ Graduate Nurse
	□ Diploma Nurse	□ Registrar	□ Certificate holder nurse
3.	Place of Training		
	□ Saudi Arabia	□ Indonesia	□ Philippines
	□ India	□ Others. Please specify:	
4.	Years of experience work	ing as a doctor/nurse.	
	□ less than 1 year	□ more than 3 year	's
	□ more than 5 years.	□ Others. Please sp	ecify number of years
Part II.	·	-	
For Doc	etors		

Help us determine the important area of health care which should be represented as communication drawings for the non-Arabic and non-English speaking health care patients.

Carefully examine each item. Now rate your responses. Give each item a rating indicating your opinion. 2-Not very important

1-110t important at an	2-110t very importe	1111					
3-Partially important	4-Important	5- Ver	y imp	ortai	nt		
	Items		1	2	3	4	5
	Effects						
Pa	in - sites						
-	intensity						
	Fever						
	Cough						
D	yspnoea						
Seizur	e/convulsions						
Loss of	consciousness						
\	omiting						
D	iarrhoea						
	Nausea						
Other	r suggestions						
	3-Partially important  Pa  -  D  Seizur  Loss of  D	3-Partially important  Items Effects Pain - sites - intensity	3-Partially important 4-Important 5- Ver  Items  Effects  Pain - sites  - intensity  Fever  Cough  Dyspnoea  Seizure/convulsions  Loss of consciousness  Vomiting  Diarrhoea  Nausea	3-Partially important  Items  Effects  Pain - sites  - intensity  Fever  Cough  Dyspnoea  Seizure/convulsions  Loss of consciousness  Vomiting  Diarrhoea  Nausea	3-Partially important  Items  Items  Effects  Pain - sites  - intensity  Fever  Cough  Dyspnoea  Seizure/convulsions Loss of consciousness  Vomiting Diarrhoea  Nausea	Separation   Section   S	3-Partially important   4-Important   5- Very important

No	Items		1	2	3	4	5	
B-	Past Medical History							
1	Heart							
2	Lungs							
3	Kidney							
4	Stomach/Gastrointestinal							
5	Eyes/Ears							
6	Anaemia							
7	Fainting/Dizziness							
8	Rheumatic Fever							
9	Arthritis			1				
10	Tuberculosis				1			
11	High Blood Pressure			1				
12	Cancer			+	1			
13	Epilepsy				1			
14	Migraines				1			
15	Mental Disorder/Illness				1			
16	Asthma			†	$\vdash$			
17	Diabetes			†	+	-		=
18	Stroke			†	+	-		=
10	Other suggestions	+		†	$\vdash$	+		$\dashv$
19	Outer suggestions			+	_			
17						1		
No	Items		1	2	3	4	1 5	
C.			1			┿	-	,
	Drugs patients on			ļ	-	-		
1	- inhalation puff			<u> </u>	₩			
2	- antibiotics			<u> </u>				
3	- antihypertensive							
4	- anti hyperglycaemic							
	Other suggestions							
		II .					ı	
No	Items		1	2	3		4	5
D.	Drugs patients on				1			
1	- inhalation puff				1			
2	- antibiotics				1			
3	- antihypertensive			<del></del>	1			
4	- anti hyperglycaemic			<del></del>	1			
	Other suggestions				1			
5					+	$\top$		
- 1		L		1				
No	Items		1		2	3	4	5
E	Past surgical history		Ť	+	$\dashv$	_		+
_	- types of operation		<del>                                     </del>	+	$\dashv$			1
	Other suggestions			+	$\dashv$			$\vdash$
<u> </u>	- mer 54555510115		1				1	<del></del>
No	Items		1		2	3	4	5
F	Animal raising		1	+	$\dashv$	J	•	
1	- types of animal		+	+	$\dashv$			1
	Other suggestions		1	+	+			-
	Outer suggestions		1					<u> </u>
No	Items		1		2	3	4	5
G	Allergies		1	+	_	3	4	)
U	Carren of allowers		├	+	+			-
	- Causes of allergies		<u> </u>					

	- types of allergies					
	Other suggestions					
1						
No	Items	1	2	3	4	5
Н	Diagnoses					
1	- chest infection					
2	- gastro enteritis					
3	- cardiac disorder					
4	- urinary tract infection					
5	- peptic ulcer					
	Other suggestions					
1						
	Further Recommendations or Sugges	stions				
·	<u> </u>					

#### Part III-For Nurses

Help us determine the important area of nursing health care which should be represented in communication drawings for the non Arabic and non English speaking health care patients.

Carefully examine each item. Now rate your responses. Give each item a rating indicating your opinion.

- 1. Not important at all
- 2. Not very important
- 3. Partially important
- 4. Important
- 5. Very important

5. Very important					
	1	2	3	4	5
Personal hygiene (Activities of daily living)					
- oral toilet					
- bed bath					
- hair shampoo					
- shower					
- Hair shaving					
Other suggestions					
Items	1	2	3	4	5
Medications					
- Oral medications					
- intramuscular					
- intradermal					
- inhalation					
- sublingual					
- intravenous					
- subcutaneous					
Other suggestions					
	Items Personal hygiene (Activities of daily living)  - oral toilet  - bed bath - hair shampoo - shower - change of clothing - change of bed sheets - combing hair - tooth brushing - Hair shaving Other suggestions  Items Medications - Oral medications - intramuscular - intradermal - inhalation - sublingual - intravenous - subcutaneous	Items 1 Personal hygiene (Activities of daily living) - oral toilet - bed bath - hair shampoo - shower - change of clothing - change of bed sheets - combing hair - tooth brushing - Hair shaving Other suggestions  Items 1 Medications - Oral medications - intramuscular - intradermal - inhalation - sublingual - intravenous - subcutaneous	Items 1 2 Personal hygiene (Activities of daily living) - oral toilet - bed bath - hair shampoo - shower - change of clothing - change of bed sheets - combing hair - tooth brushing - Hair shaving Other suggestions  Items 1 2 Medications - Oral medications - intramuscular - intradermal - inhalation - sublingual - intravenous - subcutaneous	Items	Items

		1 -		1 -		
No	Items	1	2	3	4	5
C	Mobility					
1	- sit up					
2	- walk					
3	- lifting using hoist					
4	- stand					
5	- using cane/crutches					
6	- using wheelchair					
	Other suggestions					
7						
No	Items	1	2	3	4	5
D	Oxygenation					
1	- using masks					
2	- using nasal cannula					
	Other suggestions					
3	Other buggestions					
-	1	1	1	1	1	<u> </u>
No	Items	1	2	3	4	5
E	Nutritional requirements	1		3	4	3
1	- drink	1				
2	- eat					-
3	****	-				-
3	- Ryle's tube feeding	+				
4	Other suggestions	1				
4						
	T v.		T -			
No	Items	1	2	3	4	5
F	Elimination	1				
1	- toilet					
2	- use of bed pan/urinal					
3	- vomit					
4	- suction					
	Other suggestions					
5						
No	Items	1	2	3	4	5
G	Wound care					
1	- wound dressing					
2	- removal of stitches/clips/drainage tubes					
	Other suggestions					
3						
No	Items	1	2	3	4	5
Н	Vital signs	1				
1	Taking temperature	1		l		
2	Blood pressure	1		l		
3	Pulse and respiration	1		1		
-	Other suggestions	1				
4	Onioi suggestions	+		1		$\vdash$
7		1	<u> </u>	<u> </u>	<u> </u>	
No	Items	1	2	3	4	5
		1		3	4	5
I	Specimens taking and investigations	+	<u> </u>	-		$\vdash$
1	- sputum					

2	- blood specimen			
3	- urine C/S			
4	- finger prick			
5	- swab oral/rectal/wound			
6	- x ray			
7	- stool/faeces			
	Other suggestions			
8				

<u>Further Recommendations or Suggestions</u>		

Appendix 2 Mean scores calculation for all items listed

<b>Descriptive Statistics</b>	N	Minimum	Maximum	Mean	Std. Deviation
Pain-Sites	115	1.00	5.00	3.2609	1.33828
Intensity	115	.00	5.00	3.8870	1.24791
Fever	115	.00	5.00	4.1565	1.20373
Cough	115	.00	5.00	4.3826	.98749
hoarseness of voice	115	.00	5.00	2.9478	1.49762
Seizure/Convulsions	115	.00	5.00	3.5478	1.42806
Loss of Consciousness	115	.00	5.00	3.5391	1.42217
Vomiting and	115	1.00	5.00	4.6870	.70543
bloody vomitig	115	.00	5.00	4.4174	1.04279
Diarrhoea	115	.00	5.00	3.7478	1.39450
Nausea	115	.00	5.00	3.6348	1.32009
headache	115	.00	5.00	3.8870	1.21947
bleeding	115	.00	5.00	4.2000	1.10977
abdominal pain	115	.00	5.00	4.1391	1.02501
bloody cough	115	1.00	5.00	4.2087	1.01303
back pain	115	1.00	5.00	4.5652	.78506
chest pain	115	1.00	5.00	4.2696	.86168
Heart	115	1.00	5.00	4.1565	1.03102
Lungs	115	.00	5.00	3.8522	1.13357
Kindey	115	.00	5.00	3.7913	1.28073
Stomach/Gastronitestinal	115	.00	5.00	4.0870	1.03080
Eyes/Ears	115	2.00	5.00	4.4174	.84793
Anaemia	115	1.00	5.00	4.0174	1.05117
Diabetes	115	1.00	5.00	3.9217	1.20050
High Blood Pressure	115	.00	5.00	4.1130	1.15292
Asthma	115	1.00	5.00	4.5043	.85197
Arthritis	115	1.00	5.00	3.9391	1.00251
Cancer	115	1.00	5.00	3.6087	1.40610
Rheumatic Fever	115	.00	5.00	3.2000	1.40924

<b>Descriptive Statistics</b>	N	Minimum	Maximum	Mean	Std. Deviation
Epilepsy	115	1.00	5.00	3.6522	1.27763
Migraines	115	1.00	5.00	4.0870	1.02225
Mental Disorder/Illness	115	1.00	5.00	4.0522	1.09899
previous operation	115	1.00	5.00	4.1391	1.04199
Contact with animals	115	.00	5.00	4.2000	1.09384
Recent travel	115	1.00	5.00	4.0435	1.15767
Causes of allergies	115	1.00	5.00	4.2261	.94647
food allergies	115	.00	5.00	4.3652	1.02024
Oral toilet	115	1.00	5.00	3.3478	1.36397
Bed bath	115	.00	5.00	3.8174	1.26062
Hair shampoo	115	1.00	5.00	4.2261	1.10072
Shower	115	1.00	5.00	4.0261	1.11969
Change of clothing	115	1.00	5.00	4.4261	.90864
Change of bed sheets	115	1.00	5.00	4.3739	.91249
Combing hair	115	1.00	5.00	4.3913	.96150
Tooth brushing	115	1.00	5.00	3.8696	1.23204
hair shaving	115	1.00	5.00	4.5217	.84134
wash hand	115	1.00	5.00	4.5391	.74087
wash face	115	.00	5.00	4.2435	.97864
Cut Nails	115	.00	5.00	4.5304	.86168
Oral medications	115	.00	5.00	4.1391	1.03353
Intramuscular	115	1.00	5.00	4.0174	1.03435
Intradermal	115	1.00	5.00	4.3304	.81350
Inhalation	115	1.00	5.00	4.2522	1.02464
Sublingual	115	1.00	5.00	4.1913	1.05876
Intravenous	115	1.00	5.00	4.3739	.89306
Subcutaneous	115	.00	5.00	3.9739	1.23161
Suppository	115	.00	5.00	4.3565	1.01904
Sit up	115	.00	5.00	3.7217	1.23933
Walk	115	2.00	5.00	4.4000	.80350
Lifting using hoist	115	.00	5.00	4.0174	1.16214
Stand	115	1.00	5.00	4.2522	1.01604
Using cane /crutches	115	1.00	5.00	4.5391	.88146
Using wheelchair	115	2.00	5.00	4.6696	.64511
Using masks	115	2.00	5.00	4.6087	.69706
Using nasal cannula	115	1.00	5.00	4.6783	.68246
Drink	115	2.00	5.00	4.4696	.78720
Eat	115	.00	5.00	4.5826	.81631
Ryle's tube feeding	115	.00	5.00	4.1217	1.20050
Toilet	115	1.00	5.00	4.5043	.80974
Use of bed pan /urinal	115	1.00	5.00	4.4174	.84793
Vomiting	115	1.00	5.00	4.4783	.91141

<b>Descriptive Statistics</b>	N	Minimum	Maximum	Mean	Std. Deviation
Suction	115	.00	5.00	4.1391	.99901
Wound dressing	115	.00	5.00	4.4348	.85973
Removal of stitches	115	.00	5.00	4.2087	1.14322
Taking temperature	115	.00	5.00	4.4087	.99908
Blood pressure	115	.00	5.00	4.3913	1.02337
Pulse and respiration	115	.00	5.00	4.4783	.96743
height and weight	115	.00	5.00	4.3826	1.17416
Sputum	115	.00	5.00	4.0870	1.08065
Blood specimen	115	.00	5.00	3.9304	1.30936
Urine C /S	115	.00	5.00	4.2000	1.13323
Finger prick	115	.00	5.00	4.2696	1.07867
Swab oral /rectal /wound	115	.00	5.00	4.3478	.96467
X ray	115	.00	5.00	4.4261	1.07655
Stool/faeces	115	.00	5.00	4.3043	1.06930
Valid N (listwise)	115				

5/22/2014