Halophytic Plants for Phytoremediation of Heavy Metals Contaminated Soil

Eid, M.A.

Soil Science Department, Faculty of Agriculture, Ain Shams University, Hadayek Shobra, Cairo, Egypt mohamedabceid@hotmail.com

Abstract: Using of halophyte species for heavy metal remediation is of particular interest since these plants are naturally present in soils characterized by excess of toxic ions, mainly sodium and chloride. In a pot experiment, three halophyte species *viz. Sporobolus virginicus, Spartina patens* (monocotyledons) and *Atriplex nammularia* (dicotyledon) were grown under two levels of heavy metals: 0 level and combinations of 25 mg Zn + 25 mg Cu + 25 mg Ni/kg soil. The three species demonstrated high tolerance to heavy metal salts in terms of dry matter production. *Sporobolus virginicus* reduced Zn, Cu, and Ni from soil to reach a level not significantly different from that of the untreated control soil. Similarly, *Spartina patens* significantly reduced levels of Zn and Cu but not Ni. *Atriplex nummularia* failed to reduced Zn, Cu and Ni during the experimental period (two months). Only *Sporobolus virginicus* succeeded to translocate Zn and Cu from soil to the aerial parts of the plant. The accumulation efficiency of Zn and Cu in aerial parts of *Sporobolus virginicus* was three and two folds higher than *Spartina patens* and around six and three times more than *Atriplex nammularia* for both metals, respectively.

[Eid, M.A. Halophytic Plants for Phytoremediation of Heavy Metals Contaminated Soil. Journal of American Science 2011; 7(8):377-382]. (ISSN: 1545-1003). <u>http://www.americanscience.org</u>.

Key words: Spartina patens, Sporobolus virginicus, Atriplex nummularia, Zn, Cu and Ni, Phytoremediation

1. Introduction:

The contamination of soil by heavy metals is one of the most serious environmental problems and has significant implications for human health. Some industrial activities and agricultural practices increase their level in the substrate, and the possible introduction of the elements in the food chain is an increasing human health concern (Cakmak et al., **2000**). Engineering industrial techniques may efficiency be used to clean up contaminated soils but most of them require sophisticated technology and are therefore expensive and suitable only for small polluted areas (Lutts et al., 2004). Furthermore, these technologies are not only costly, but they also cause soil disturbances and they are not readily accepted by the general public (Gardea-Torresdey et al., 2004 and Manousaki et al., 2007). Phytoremediation has been highlighted as an alternative technique to traditional methodologies, for the removal of heavy metals from soil. Two approaches have been generally proposed for the phytoremediation of heavy metals. The first one is using of natural hyperaccumulator plants with exceptional metalaccumulating capacity. However, the hyperaccumulator plants usually accumulate only a specific element, tended to grow slowly and to have a low biomass. Many of them are not suitable to be used as phytoextraction in the field. While the second is utilizing of high-biomass plants whereas, relatively high amounts of the metal accumulated by plants is often translocated from the root to the more easily harvestable shoots (Chen et al., 2004 and Manousaki et al., 2007). Disposal options include pyrolysis, composting, and compaction as pretreatment steps in order to reduce the volume of plant material and incineration, ashing, liquid extraction, or direct disposal-since plants are easier to dispose of than soil as final disposal.

Zinc, copper and nickel are of significant importance because their excessive amounts in the soil can arise not only due to human economic activity but also because of nature soil forming processes. In fact, these heavy metals occur in some parent material of soils in high concentrations. Thus, Cu content in soil was shown to vary 1000-fold (from 2 to 2000 mg/kg soil); Zn more than 4000 fold (from 25 to more than 10000 mg/kg soil (Kholodova et al., 2005). Therefore, searching for plants capable of accumulation the high concentrations of these metals in their shoots is of interest in respect to phytoremediation technology. Growing of such plants permit natural soil cleaning up from excess heavy metals, thus helping other, less tolerant plant species to inhabit the region and consequently soil can be restored for farming (Lombi et al., 2001; Gleba et al., 1999; Lasat, 2002 and Zhulidov et al., 2002).

Halophytes are the plants naturally grow in high salt affected soils. They have developed different strategies to survive and complete their life cycles, sometimes in very high salinity level reached over seawater salinity level.

Sporobolus virginicus, Spartina patens and Atrriplex nummularia are halophyte species remove excess salt from the soil by various strategies. The three plants have salt glands through which salt is excreted from their leaves. This capability to uptake salt from soil and translocated from root into aboveground shoot without, in most cases, a significant decrease of shoot biomass production is an advantage not available in conventional crops. Moreover, halophytes are found usually in arid and semi arid regions and can grow on land of marginal quality which allows their use for phytoremediation of soils with low fertility and poor soil structure, resulting in low operating costs.

The aim of this study was to investigate the possibility of using some halophytic plants as phytoremediation as well as its efficiency under Egyptian conditions.

2. Materials and Methods

To investigate the possibility of using some halophytic plants as phytoremediation a pot experiment was carried out in greenhouse at the Faculty of Agriculture, Ain Shams University, Cairo, Egypt. Sporobolus virginicus (L.) Kunth (smyrna) and Spartina patents (Aiton) Muhl. were introduced from Delaware, U.S.A. Rhizomes of these grasses were first transplanted in pots under greenhouse at the National Research center Cairo, Egypt. Some pots of these grasses were again transplanted into greenhouse of Agricultural Botany Dept. at Faculty of Agriculture, Ain Shams University. Rhizome cuttings 5-8 cm in length were rooted in tap water. Atriplex nummularia Lindl seedling was obtained from Desert Research Center, Cairo, Egypt and planted in the greenhouse of Agricultural Botany Department on October 2006. Two years later, stem cuttings 30 cm length were taken and rooted in tap water. All rooted cuttings were planted in pots on September 1st 2008.

Factorial experiment was conducted in randomized complete block design including 3 halophytic species and 2 levels of heavy metals (without and with 25 mg Zn + 25 mg Cu + 25 mg Ni/kg soil) with 5 replicates. The combination of metals was based on Zn equivalent of 260 mg/kg (the level of Zn caused toxic effect for most plants) in which Zn was replaced equally with Cu or Ni assuming that Cu was twice as toxic and Ni was eight times as toxic as Zn (Davies, 1980). So that the amounts of Zn, Cu and Ni used were 275 mg/kg as Zn equivalent. Soil sample was characterized by pH = 7.8, ECe = 2.5 dS/m, $CaCO_3 = 3.2$ %, organic matter = 0.02 %, Clay = 2 %, Silt = 3 % and Sand = 95 %. The soil texture grade was sand (Typic Torripsament). Each pot was filled with 5 kg sandy soil. Soil was well mixed with 1.88g ammonium sulfate (equal 190 kg N/ha), 1.39g potassium phosphate (equal 190kg K and 150kg P/ha). Pots of treatment with heavy metal were well mixed with 0.548g ZnSO₄.7H₂O + 0.265g CuCl₂ + 0.506g NiCl₂.6H₂O. Pots were watered to keep moisture content approximately at 60% of water holding capacity. Eight weeks after planting date the plants were harvested and soil samples were taken from each pot, then plant and soil samples were air dried and kept in plastic bags for analysis.

All soil chemical properties were determined according to **Page** *et al.* (1982). Soil pH was determined in 1:2.5 soil, water suspension. Calcium carbonate was determined with calcimeter. Available Zn, Cu and Ni were extracted by DTPA extractant and then determined using atomic absorption spectrophotometer (Varian Spetra AA20, Victoria, Australia).

Dried plant samples were wet ashed with the ternary acid mixture, HNO₃, HClO₄, H₂SO₄. Plant contents of Zn, Cu and Ni were determined as mentioned above.

All parameters of soils and plants were analyzed statically by multiple factor analysis of variance in randomized complete block design using Tukey's multiple range test of significance at 5% level as described by **Steel and Torrie (1980)**.

3. Results

Data presented in Table (1) and illustrated in Fig. (1) showed that the heavy metal salts had no significant effect on aboveground dry matter production of the three halophyte species used in this study. On the other hand, *Sporobolus virginicus* recorded the highest significant value of areal biomass followed by *Spartina patens*. While *Atriplex nummularia* produced the least significant value of shoot yield during the experimental period.

The total removal of Zn, Cu and Ni from the contaminated soil by plants is presented in Table (1) and Figs. (2-4). Data indicated that Sporobolus plants remediate soluble Zn, Cu and Ni salts from treated soil causing significant reduction of the metals level to be statistically equal with untreated control soil. However, Sporobolus plants reduced level of soluble Ni in contaminated soil yet less than that detected for Zn and Cu. Spartina patens came descendingly after Sporobolus virginicus and significantly reduced level of Zn and Cu in contaminated soil to be similar with untreated soil. In spite of obviously reduction of soluble Ni in treated soil by Spartina plants, but Ni level still significant higher than that found in untreated soil. Atriplex nummularia failed to achieve the same efficiency of the other two plants. The level of Zn, Cu and Ni in contaminated soil exhibited the highest significant values by using Atriplex nummularia compared with either Sporobolus or Spartina plants.

Almost the same pattern was found by examining the heavy metals concentration and uptake

by the plant shoots as presented in Figs (5-10). Here again, the highest accumulation levels of Zn, Cu and Ni were achieved by *Sporobolus virginicus* to record 48.4, 8.7 and 28.3 g.Kg⁻¹dw, followed by *Spartina patens* (16.4, 4.4 and 28.7 g.Kg⁻¹dw). Meanwhile, *Atriplex nummularia* accumulated the lowest values 8.5, 2.5 and 23.0 g.g⁻¹dw for Zn, Cu and Ni,

respectively. However, only Zn and Cu achieved a higher significant accumulation level by *Sporobolus* plants above all other treatments. No significant differences were detected either for *Spartina* or *Atriplex* plants on concentration or uptake of heavy metals in their aerial part above untreated ones.

 Table 1. Analysis of variance and multiple range test of Zn, Cu and Ni available in soil, concentrations and uptake by different plants untreated and treated with heavy metals.

Source of variance		Dry	Soil available			Plant content			Plant uptake		
		weight	Zn	Cu	Ni	Zn	Cu	Ni	Zn	Cu	Ni
Analysis of variance											
Type of plant		***	***	***	***	***	*	NS	***	***	***
Heavy metals		NS	***	***	***	***	**	**	***	***	**
Interactions of plants X metals		NS	***	***	**	***	**	NS	***	***	NS
	Tukey's Multiple range test										
Main effect											
Type of plant	Spartina	В	В	В	В	В	Α	NS	В	В	В
	Sporobolus	Α	В	В	В	Α	Α	NS	Α	Α	Α
	Atriplex	С	Α	Α	Α	В	Α	NS	В	В	В
Heavy metals											
	without	NS	В	В	В	В	В	В	В	В	В
	With	NS	Α	Α	Α	Α	Α	Α	Α	Α	Α
Interactions											
Spartina Without heavy metals		NS	В	В	C	В	В	NS	BC	В	NS
Spartina with heavy metals		NS	В	В	В	В	В	NS	BC	В	NS
Sporobolus Without heavy metals		NS	В	В	C	В	В	NS	В	В	NS
Sporobolus with heavy metals		NS	В	В	BC	Α	Α	NS	Α	Α	NS
Atriplex Without heavy metals		NS	В	В	BC	В	В	NS	С	В	NS
Atriplex With heavy metals		NS	Α	Α	Α	В	В	NS	С	В	NS

*,** and *** significant effect at P < 0.05, 0.01 and 0.001, respectively, NS = not significant. The same streaks within factors are not different but a value A > B > C ... etc at 5% level.

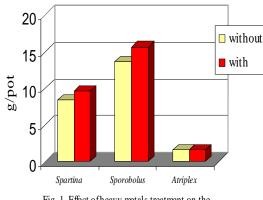
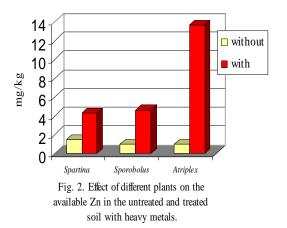
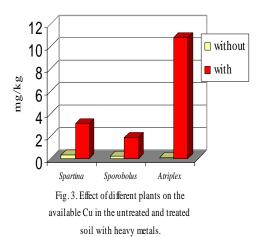
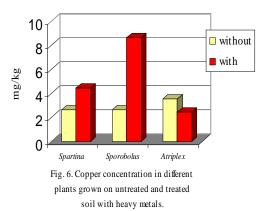
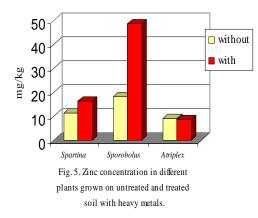


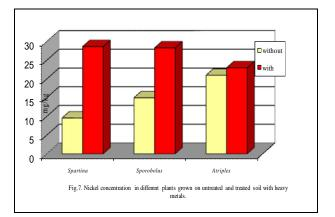
Fig. 1. Effect of heavy metals treatment on the dry weights of different halophyte plants.

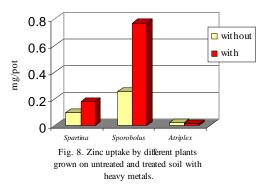


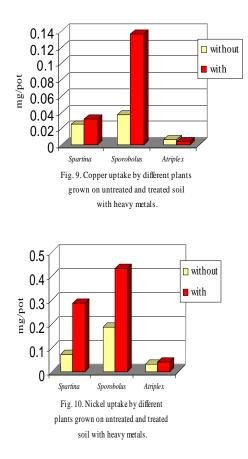












4. Discussion

The present work showed that the halophytic species Sporobolus virginicus, Spartina patens and (monocotyledons) Atriplex nummularia (dicotyledon) demonstrated a high tolerance to Zn, Cu and Ni salts. Also they accumulated these elements without showing any significant decrease in terms of dry biomass production. On the other hand, there were significant differences in the aboveground biomass production among the three species, the highest significant biomass values were found in Sporobolus virginicus followed by Spartina patens but Atriplex nummularia recorded the lowest value during the experimental period. In this respect, Kholodova et al. (2005) reported that seeds and seedlings of the halophyte young Mesembryanthemum crystallinum demonstrated a high tolerance of heavy metals salts. They added that, the halophyte Mesembryanthemum crystallinum could grow at CuSO₄ concentrations 200-fold and ZnSO₄ concentrations 800-fold higher than those in standard nutrient medium providing for normal development. On the other hand, the use of halophyte species for heavy metal remediation is of particular interest because these plants are naturally present in environments characterized by an excess of toxic ions, mainly sodium and chloride. Several studies demonstrated that some tolerance mechanisms operating at the whole plant level are not always specific to sodium but also for other toxic elements such as copper, zinc or cadmium (Hagemeyer and Waisel, 1988; Neumann *et al.*, 1995; McFarlane and Burchett, 1999; Lutts *et al.*, 2004; Reboreda and Cacador, 2007 and Manousaki *et al.*, 2007). Drought and/or salinity resistance mechanisms in halophyte species may indirectly contribute to heavy metals tolerance, since high level of heavy metals salts are responsible for secondary water stress in plant (Poschenrieder *et al.*, 1989).

Heavy metals stress also had a limited effect on the concentration of other elements. A decrease in calcium may be partially explained by the fact that divalent cations can translocate in the plant through nonselective calcium channels. Also, a strong inhibition of photosynthesis may result from iron deficiency in Cd-treated plants or iron transportation from root to shoot was reduced under zinc-treated plants (Lutts *et al.*, 2004).

On the other hand, the three halophytic plants used in the present study have salt glands. In this respect, Freitas and Breckle (1993) reported that many halophyte species are able not long to accumulate high amount of Na in trichomes covering the leaf surface but also other elements may also accumulate when present in excess. Trichomes accumulate both Zn and Cd in the resistant species Arabidopsis halleri (L.) (Küpper et al., 2000), and Cd in the halophyte plant Tamarix aphylla (L.) (Hagemeyer and Waisel, 1988). Specific over expressions of a gene coding for a metallothionein (MTZ) has been reported in trichomes of various halophyte species (Folcy and Singh, 1994 and Garcia-Hernandez et al., 1998), there were constituted important sites for toxic metal accumulation (Lutts et al., 2004). In the present study, the three halophytes used have the ability to excrete the excess NaCl under salt effect through salt glands and trichomes covering their leaf surface. Therefore, it may be suggested that in Cu and Ni salts were excreted through trichomes and salt glands to leaf surface then washed out mainly by dew. This gave the reason for sharply reduction of heavy metals level from the contaminated soil without significant accumulation in plant shoots in particularly for Spartina and also for Ni concentration in both Sporobolus and Spartina plants. Also, gave the answer why these plants are tolerant for the high concentration of heavy metals. On the other hand, the three halophytes are C₄ plants characteristic by fast growing and high biomass in short time than other conventional crop particularly without fertilizer

supply. In this respect **Chen** *et al.* (2004) mentioned that plants used for phytoextraction should be tolerant to the high concentrations of metals without significant inhibitions of growth or reduction in biomass production.

In light of recently work it appears that plants used for phytoextraction must first become well developed and established in contaminated soil.

Sporobolus and Spartina plants responded faster by transplanting and grown better than Atriplex. That might be due to the type of root system, whereas the monocytedonous Sporobolus and Spartina plants characterized by adventurous root system which grown faster after transplanting than tap root of Atriplex. Sporobolus reached its maximum aboveground biomass after two months. Meanwhile, the same period was not enough for Atriplex plant to reach its maximum aerial biomass. The aim of phytoremediation is to reduce the level of metals in the contaminated soil to acceptable levels within a reasonable time frame. In light of recently work, it appears that Sporobolus plant has the greatest efficiency for phytoremediation of Zn, Cu and Ni salts from contaminated soils.

Corresponding author

Eid, M.A.

Soil Science Department, Faculty of Agriculture, Ain Shams University, Hadayek Shobra, Cairo, Egypt mohamedabceid@hotmail.com

References

- Cakmak, I.; R.M. Welch; J. Hart; W.A. Norvell; L. Oztirk and L.V. Kochian 2000. Uptake and translocation of leafapplied cadmium (Cd¹⁰⁹) in diploid, tetraploid and hexaploid wheats. J. Exp. Bot., 51: 221-226.
- Chen, Y.; X. Li and Z. Shen 2004. Leaching and uptake of heavy metals by ten different species of plants during an EDTA-assisted phytoextraction process. Chemosphere, 57: 187-196.
- Davies, B.E. 1980. *Applied Soil Trace Elements*. pp 339–340. John Willey & Sons, New York, USA.
- Folcy, R.C. and K.B. Singh 1994. Isolation of a *Vicia faba* metallothionein-like gene: Expression in foliar trichomes. Plant Mol. Biol., 26: 435-444.
- Freitas, H. and S.W. Breckle 1993. Accumulation of nitrate in bladder hairs of *Atriplex* species. Plant Physiol. Biochem., 31: 887-892.
- Garcia-Hernandez, M.; A. Murphy and L. Taiz 1998. Metallothioneins 1 and 2 have distinct but overlapping expression patterns in *Arabidopsis*. Plant Physiol., 118: 387-397.
- Gardea-Torresdey, J.; J. Peralta-Videa; M. Montes; G. de la Rosa and B. Corral-Diaz 2004. Bioaccumulation of cadmium, chromium and copper by *Convolvulus arvensis*

7/20/2011

L., impact on plant growth and uptake of nutritional elements. Bioresour. Technol., 92: 229-235.

- Gleba, D.; N.V. Borisjuk; L.G. Borisjuk; R. Kneer; A. Poilev; M. Skarzhinskaya; S. Dushenkov; L.Y.Y. Gleba and I. Raskin 1999. Use of plant roots for phytoremediation and molecular farming. Proc. Natl. Acad. Sci. USA., 96: 5973-5977.
- Hagemeyer, J. and Y. Waisel 1988. Excretion of ions (Cd²⁺, Li⁺, Na⁺ and Cl⁻) by *Tamarix aphylla*. Physiol. Plant., 73: 541-546.
- Kholodova, V.P.; K.S. Volkov and V. Kuzentov 2005. Adaptation of the common ice plant to high copper and zinc concentrations and their potential using for phytoremediation. Russian J. Plant Physiol., 52: 748-757.
- Küpper, H.; E. Lombi; F.J. Zhao and S.P. MeGrath 2000. Cellular compartmentation of cadmium and zinc in relation to other elements in the hyperaccumulator *Arabidopsis halleri*. Planta, 212: 75-84.
- Lasat, M.M. 2002. Phytoextraction of toxic metals: A Review of Biological Mechanisms. J. Environ. Qual., 31: 109-120.
- Lombi, E.; F.J. Zhao; A.J. Dunham and S.P. McGrath 2001. Phytoremediation of heavy metal-contaminated soils: Natural hyperaccumulation versus chemically enhanced phytoextraction. J. Environ. Qual., 30: 1919-1926.
- Lutts, S.; I. Lefevre ; Ch. Delperee; S. Kivits; C. Dechamps; A. Robledo and E. Correal 2004. Heavy metal accumulation by the halophyte species Mediterranean saltbush. J. Environ. Qual., 33: 1271-1279.
- Manousaki, E.; J. Kadukova; N. Papadonatonakis and N. Kalogerakis 2007. Phytoextraction and phytoexcreation of Cd by the leaves of *Tamarix smyrnensis* growing on contaminated non-saline and saline soils. Environ. Res., 106: 326-332.
- McFarlane, G.R. and M. Burchett 1999. Zinc distribution and excretion in the leaves of the grey mangrove, *Avicenia marina*. Environ. Exp. Bot., 41: 167-175.
- Neumann, D.; U. Zurniden; O. Lichtenberger and I, Leopold 1995. How does Armeria maritime tolerate high heavy metal concentration. J. Plant physiol., 146: 704-717.
- Page, A.L.; R.H. Miller and D.R. Keeney 1982. Methods of Soil Analysis. Part 2. Chemical and Microbiological Properties 2nd ed., American Society of Agronomy, Inc. Soil Sci. Society of America, Inc. Publisher, Madison, Wisconsin, USA.
- Poschenrider, C.; B. Gunsé and J. Barcelo 1989. Influence of cadmium on water relations, stomatal resistance and abscisic acid content in expanding bean leaves. Plant Physiol., 90: 1365-1371.
- Reboreda, R. and I. Cacador 2007. Halophyte vegetation influences in salt marsh retention capacity for heavy metals. Environ. poll., 146: 147-154.
- Steel, R.G.D. and J.H. Torrie 1980. Principles and Procedure of Statistics: A Biometrical Approach, 2nd ed. McGraw-Hill, Inc., New York, USA.
- Zhulidov, D.A.; R.D. Robards; A.V. Zhulidov; O.V. Zhulidova; D.A. Markelov; V.A. Rusanov and J.V. Headley 2002. Zinc accumulation by slim mold *Fuligo septica* (L.) Wiggers in the Former Soviet Union and North Korea. J. Environ. Qual., 31: 1038-1042.